

LUNAR — MAIORA



Builder: MAIORA

Year Built: 2001

Model: Motor Yacht

Price: PRICE ON APPLICATION

Location: United States

LOA: 102' 0" (31.09m)

Beam: 22' 3" (6.78m)

Min Draft: 6' 6" (1.98m)

Cruise Speed: 20 Kts. (23 MPH)

Max Speed: 24 Kts. (28 MPH)

Our experienced yacht broker, Andrey Shestakov, will help you choose and buy a yacht that best suits your needs **Lunar — MAIORA** from **our catalogue**. Presently, at **Shestakov Yacht Sales Inc.**, we have a wide variety of yachts available on **our sale's list**. We also work in close contact with all the big **yacht manufacturers** from all over the world.

If you would like to buy a yacht **Lunar — MAIORA** or would like help answering any questions concerning purchasing, selling or chartering a yacht, please call **+1(954)274-4435**

TABLE OF CONTENTS

TABLE OF CONTENTS	2
SPECIFICATIONS	4
Overview	4
Basic Information	4
Dimensions	4
Speed, Capacities and Weight	4
Accommodations	4
Hull and Deck Information	5
Engine Information	5
DETAILED INFORMATION	6
Remarks	6
Accommodations	6
Salon	6
Dining	7
Galley	7
Master Stateroom	7
VIP Stateroom	7
Guest Stateroom 1	8
Guest Stateroom 2	8
Pilothouse	8
Flybridge	9
FlyBridge Helm Station and Electronic	10
Aft Deck	11
Foredeck	11
Deck Equipment	12
Crew Quarters	12
Electrical Equipment	13
Features	13

Engine Room and Garage	13
Disclaimer	14
Exclusions	14
Disclaimer	14
PHOTOS	15
CONTACTS	28
Contact details	28
Telephones	28
Office hours	28
Address	28

SPECIFICATIONS

Overview

The true elegance of shapes

The lines of “Lunar” are personal and well-recognizable. The large windows in obscuring material allow total permeability between the interior and exterior spaces, so you can have a complete view of the sea from salon area including from the bar. A mixture of architecture and yacht design, which is expressed by creating shapes are unique in their genre.

Basic Information

Category: Motor Yacht

Sub Category: Flybridge

Model Year: 2001

Year Built: 2001

Country: United States

Fly Bridge: Yes

Cockpit: Yes

Dimensions

LOA: 102' 0" (31.09m)

Beam: 22' 3" (6.78m)

Min Draft: 6' 6" (1.98m)

Speed, Capacities and Weight

Cruise Speed: 20 Kts. (23 MPH)

Max Speed: 24 Kts. (28 MPH)

Water Capacity: 925 Gallons

Fuel Capacity: 4622 Gallons

Accommodations

Total Cabins: 4

Total Heads: 4

Hull and Deck Information

Hull Material: Fiberglass

Engine Information

Engines: 2

Manufacturer: MTU

Model: 16V2000M90

Engine Type: Inboard

Fuel Type: Diesel

DETAILED INFORMATION

Remarks

- Stabilizers
- New Garmin Electronic Package including Radar
- Teak Deck Renewed
- Hydraulic Systems Renewed
- Thru-Hulls Renewed as needed
- 3000 hour Service completed on engines
- Generators Serviced
- 2 MTU displays replaced
- (2) New Ice makers in Fly bridge
- Wet Bar in Salon
- Full NEW JL Audio system with 18 speakers.
- New Sat TV HD7.
- All New Samsung Flat scree TV.
- New Carpeting Flooring.
- New Samsung Sound Bar on salon and master.
- New Security Cameras System.
- New Granite Table on cockpit.

Accommodations

Owner & Guests: Sleeps 9 in four staterooms on lower deck; access through staircase from the main foyer amidships (starboard).

Bathrooms: 4 owners and guests plus day head on deck and 2 crew's bathrooms. Jacuzzi with separate marble shower for master; stall showers for other bathrooms (day head excluded); ceramic sinks, Microphor Heads; Mirrors; cabinets; accessories; portholes; exhaust fans. Marble in all floors and counters; lacquered wood or laminate on ceilings and walls.

Salon

The salon has electrically operated glass door from the aft deck and features two curved symmetrically styled large plush sofas. There is a curved bar amidships forward, with marble surface. The wet bar has Icemaker, stainless steel circular sink and ample storage. Behind and above the bar is a 42" Samsung Plasma TV. The entertainment system is comprised of a DVD and CD players, satellite TV receiver and complete BOSE surround system. Proceeding forward from the salon there are two electric glass doors. The starboard door leads to the main foyer with the day head and the staircase

to the cabins and side exit door while the port door leads to the formal dining room.

Dining

The dining room has a large table for, cabinets with drawers for cutlery storage, a set of china and glassware for 12. The dining has a sliding door forward to the galley's companionway and an electric glass door aft leading to the salon. Also includes Sony AM/FM stereo radio/CD.

Galley

The Galley is located forward of the wheelhouse with access to the dining room, side deck door and crew accommodation, the galley has a 4-burner electric Gaggenau ceramic cook top, Miele convection oven, Whirlpool microwave oven, double door Sub-zero refrigerator/freezer, Gaggenau dishwasher, granite counter tops, two stainless steel sinks and cabinetry with storage.

The crew's dining area is on the starboard side of the galley, composed of a table and seating for four. There is also a flat screen TV with satellite receiver and a radio/CD player, and closed circuit TV monitor. The galley has a pantograph door with access to the port side deck.

Master Stateroom

The Master Stateroom is located amidships with king size bed, two night stands, a chest of drawers, writing desk and vanity, safe, spring mattress with pillows, bedspread, halogen ceiling lighting, accent lighting (at sides and at the base of the bed), 55" Samsung flatscreen TV with satellite receiver, multi-system VHS, radio/stereo with CD player. Accessible from the cabin is a walk-in closet with wardrobe, drawers and shelving. The fully marbled bathroom has a Jacuzzi bath, two ceramic washbasins, toilet, cabinets, mirror, electrical exhaust fan, accessories and stall shower.

VIP Stateroom

The VIP Stateroom is located forward with a king size bed, spring mattress and pillows, bedspread, two nightstands, wardrobes, a chest of drawers, mattress and pillows, halogen ceiling lights, accent lighting. There is also a TV with satellite receiver, multi-system VHS, stereo with CD player. The bathroom has cabinets, mirror, ceramic wash basin, toilet, electrical exhaust fan, accessories and a stall shower.

Guest Stateroom 1

This Guest Stateroom is port side and two twins with pullman and object holders placed on the wall beside, nightstand, wardrobe, drawers, mattresses and pillows, bedspreads, halogen ceiling lights, accent lighting, TV with satellite receiver, multi-system VHS, radio/stereo with CD player, halogen lights. The adjacent bathroom has cabinets, mirror, ceramic washbasin, toilet, electrical exhaust fan, accessories and a stall shower.

Guest Stateroom 2

This Guest Stateroom starboard side has a full size berth and object holders placed on the wall beside, nightstand, wardrobe, drawers, mattresses and pillows, bedspreads, halogen ceiling lights, accent lighting, TV with satellite receiver, multi-system VHS, radio/stereo with CD player, halogen lights. The adjacent bathroom has cabinets, mirror, ceramic washbasin, toilet, electrical exhaust fan, accessories and a stall shower.

Pilothouse

- Teak and holly sole
- Five courtesy lights at steps to bridge
- Six courtesy lights at steps to companionway
- Six recessed overhead lights
- opening wing window, port and starboard
- Carne Security CS/Fire panel 10 smoke alarm zones and two spare zones
- Furuno FCV-582L fish finder
- NEW Garmin radar
- Link speed readout
- Stephens Engineering Associates SEA 235 SSB radio
- Sony CDX-C5850R AM/FM radio/MD compact disc changer control
- Panasonic KX-T7880 wireless telephone and charger
- Control panel with switches to: steering pump, horn, battery pabelle, autopilot, windlass
- ACR RCL-100 point pad searchlight control
- DELL computer navigation system(New 2008)
- Two MTU electronic displays
- Generator fuel filter alarm, port and starboard, low fuel alarm, Aft hatch open alarm
- Robertson R135 rudder angle indicator
- White Star compass
- Teak Steering wheel
- Engine audible alarm, port and starboard

- Deepwell chart storage, aft
- Barigo barometer
- Electrical panel board, aft, with readouts to port and starboard generator volts and amps, shoreline volts and amps, service battery amps charge, start battery amp charge, port and starboard main engine alternate amps, battery volts and battery discharge amps and with indicator lights and breakers
- Vessel schematic with seven alarms indicator lights
- Five steps aft to bridge
- Five steps, port aft, to companionway, with overhead light and smoke sensor
- Vinyl overhead
- Sony Xplod speaker, port and starboard
- Chart table, port and starboard, each with chart light
- Panasonic KX-T7030 telephone/intercom
- Koopnautic fin stabilizer control panel with fin position indicators; roll compensation control knob; manual list compensation control knob; power indicator light; roll signal lights; natural list compensation control, beam/following sea control; alarm indicator lights to: oil filter, oil level, oil temperature; audible alarm
- Closed-circuit television monitor with camera control panel
- Link depth readout
- Seahail loud hailer
- DeltaNav intercom system
- Marine Air air conditioning control panel
- Control panel with switches to: instruments lights, forward lights, trim tabs, anchor
- Trim position indicators
- MTU panel, port and starboard, with switches to safety system override, lamp test, dim down, dim up, alarm acknowledgement, emergency stop, engine start, engine stop, ready for operation, remote operation
- Dell computer auxiliary navigation sysetm
- Panel with alarms to aft hatch and to fuel
- Four windshield wiper controls with washer
- Robetson AP20 autopilot
- MTU Elektronik clutch/throttle controls
- BCS bow thruster control
- Shelved storage alcove, port and starboard
- Barigo clock
- Barigo thermometer and hygrometer
- Vessel schematic with navigation light indicator lights
- CS/Fire, Smoke Alarm panel

Flybridge

Polished aluminum full coverage standard Sun Cover with moveable Sun Roof and LED lights!

- Fiberglass deck with nonskid
- Windscreen and Isinglass Helm enclosures
- Helm cover with isinglass panel
- Trim position indicator, port and starboard
- Multi Link readout
- 2- EV(Euro vinyl) 6 man off shore life rafts
- Cabinetry, starboard, with cover, refrigerator, storage locker, Bar top, sink and (2) NEW icemaker
- Clarion AM-FM
- NEW JL Audio speakers
- Stern light
- Bimini Top with boot (forward at radar arch)
- Sliding door to wheelhouse entrance
- TracVision HD7
- Radar arch with six courtesy lights
- Port and starboard switches to emergency stop, engine start, engine stop, ready for operation and remote operation
- Benchseat, port, with cushions, storage, cover, mounted table with cover, aft sun lounge area

FlyBridge Helm Station and Electronic

- New Garmin
- New Garmin gps map 741xs
- New Garmin radar
- Furuno radar repeater with hard cover
- Trim position indicator, port and starboard
- Multi Link readout
- VEI computer monitor linked to ship's computer and Nobletech Navigation software
- Fin stabilizers emergency stop
- Robertson R135 rudder angle indicator
- Robertson AP20 autopilot
- Landucci Federigo panel with switches to: horn, instrument lights, forward lights, autopilot, windlasses, trim tabs, battery parallel, steering pump
- MTU Electronic clutch/throttle controls at Port & Starboard steering stations
- Helm and companion bench seat, each with cushions, cover, storage, throw pillow
- White Star compass
- MTU engine switches, port and starboard, to safety system override
- MTU tachometer, port and starboard

- ACR RCL-100 point pad searchlight control
- BCS bow thruster control jog
- Hinged controls
- Teak steering wheel
- Windlass switch, port and starboard
- Battery parallel switch

Aft Deck

- Teak deck
- NEW (4) JL recessed overhead speakers PLUS (2) on port and starboard side for the total of (6) ALL NEW
- Eight courtesy lights, at stairwell to bridge
- Benchseat with cushions and cover, athwartship aft, with mounted teak table with cover
- Pin-craft control panel to passarelle ladder, starboard aft
- Step light switch, port aft
- Horizontal locker, port and starboard outboard aft, each with stern cleat, Lofrans, warping winch, capstan, water fill
- Wet bar, port, with stainless steel sink with hot and cold water faucet and with two storage lockers below
- Port side engine Room Access, Panagraph door
- Eleven recessed overhead lights
- Recessed overhead hailer horn
- Eight-step stairwell to bridge, starboard
- Automatic sliding door to salon
- Fire hose connection, starboard at benchseat
- Awning control panel to overhead recessed awning, port aft
- Stainless steel gate, port and starboard aft, at entrance to transom steps
- Vertical locker, port and starboard outboard aft, each with foot switch to warping winch
- Two storage lockers, starboard, one with electrical outlet
- Swim platform with swim ladder and hot and cold shower
- (2) Video cameras
- Clarion AM/FM/BLEETOOTH CMS4

Foredeck

- Teak deck
- RCF hailer/horn
- Deck hose connection, port at bow
- Bow bullard type cleat, port and starboard

- Two Lofrans Ercole anchor windlasses
- Flagstaff @bow w/anchor light
- Bow seat (teak grate)
- Fire hose connection in chain locker with chain wash
- Bow fairlead with two vertical and one horizontal rollers
- Access hatch to chain locker
- Wildcat with horizontal capstan on top (2)
- NEW (2) JL Audio speakers on forward sunpad

Deck Equipment

- (2) Lofrans Ercole 24V windlasses, 3500 watt
- (2) 105kg Posidonia anchors
- Foldable Bimini Top
- (6) Fairleads of AISI 316 s.s
- Stainless steel hand rail and teak cap rail
- Fiberglass/teak hatch to chain locker with latch
- (3) Airplane-type, heavy duty doors
- Hydraulic Passarelle w/stanchions and remote
- Hydraulic door on transom to lazarette
- (2) Boat hooks
- Air horn
- S.S./laminated glass wheelhouse windshield
- S.S./tempered glass portholes
- (2) 110V/2000 watt recessed Sanguineti capstans
- (2) galvanized zinc plated anchor chains, 415' each
- 600 kg capacity hydraulic crane
- (6) cleats of AISI 316 ss
- Fiberglass and stainless steel rub rail
- Teak deck
- Forward sunbathing cushions with fasteners
- (2) bulwark doors at the sides with rail gates
- Fiberglass swim platform with teak cover
- (10) polyethylene fenders
- Mooring lines
- (2) 8-person Inflatable life rafts
- Video camera w/monitor in wheelhouse & crew mess
- S.S./tempered glass windows

Crew Quarters

The Crew Quarters have three separate rooms and a Captain's cabin with ensuite

bathroom, single bed, closet, dresser, safe, night table and reading lamp; a crew cabin with two beds, closet, drawers and reading lamps and a third cabin with a double bed. The latter two share a large bathroom with cabinet, mirror, washbasin, toilet, electrical exhaust fan, and a stall shower. All three cabins have their own flat screen TV with satellite receiver and a radio/CD player. Finish is the same as the rest of the yacht. Miele washer dryer

Electrical Equipment

- Warning lights and alarms for navigation light
- Monitoring of the charge and discharge of batteries
- Control switches and warning light for the anchor windlass, flybridge crane and fire pump
- Emergency stop for the fuel transfer pump and for the engine room fans and blowers
- Synoptic panels for the alarms of navigation lights, bilge water, sump tanks, holding tank
- Automatic shut-off fuel
- Centralized Bilge system
- Intercom and Telephone system throughout
- Control of 220V supply digital voltmeter and amp meter, start/stop and load control both generators
- Control switches and warning light for the automatic bilge pumps
- Switches for various 220V and 24V users
- Circuit breakers related to the various areas
- CO2 Fire system
- Fire alarm
- Fresh Water System
- Hailer
- (2) Two 32 KW KOHLER generators. 4699 hrs / 4705 hrs

Features

Wet bar in salon with ice maker; extra freezer and refrigerator below raised pilot house; (2) washers and dryers; Gaggenau barbeque, refrigerator, sink, and ice maker on flying bridge; central vacuum system. Furniture and all bulkheads in lacquered wood, gloss or satin. Floors and tops of galley and bathrooms are covered with marble or granite as well as the tops of the bars and some floor sections particularly subject to traffic.

Engine Room and Garage

Located in the aft area of the boat, it features the MTU main engines with V-drive gear

boxes, two generators, main electrical switchboard, engine and service batteries, all air conditioning machinery. The Lazarette is aft of the engine room and accessible directly from the platform through a hydraulic door or from the engine room, which has an access from main deck through a waterproof door and ladder. The garage can contain the cable master, the emergency steering wheel, the Atlas converter and can contain a small jet ski or a motorcycle or can be used as a gym. Presently, the garage contains the Atlas system, shore cords, eight step boarding stair, boarding ladder and swim ladder. 3000 hour service completed recently.

- Twin MTU main engines 16V2000M90, 1800 Hp with 3381
- ZF Transmissions Model: BW255VP, Ratio: 2:536:1
- (2) Two 32 KW KOHLER generators. 4699 hrs / 4705 hrs

Disclaimer

The Company offers the details of this vessel in good faith but cannot guarantee or warrant the accuracy of this information nor warrant the condition of the vessel. A buyer should instruct his agents, or his surveyors, to investigate such details as the buyer desires validated. This vessel is offered subject to prior sale, price change, or withdrawal without notice.









Exclusions









Owner's personal belongings.









Disclaimer









The Company offers the details of this vessel or yacht in good faith but cannot guarantee or warrant the accuracy of this information nor warrant the condition of the vessel. A buyer should instruct his representatives, agents, or his surveyors, to investigate such details as the buyer desires validated. This vessel or yacht is offered subject to prior sale, price change, or withdrawal without notice.









PHOTOS





















































































CONTACTS

Andrey Shestakov, leading yacht broker of the sales department of Shestakov Yacht Sales Inc. Shestakov Yacht Sales Inc., the official representative of the Miami/Fort Lauderdale FL headquarters.

Contact details

Email: **andrey@shestakovyachtsales.com**

Web: shestakovyachtsales.com/en/

Telephones

USA: **+1(954)274-4435**

Office hours

Monday – Saturday: **9:00 - 21:00** EDT

Sunday: **closed**

Address



Harbour Towne Marina, 850 NE 3rd
St, STE 213, Dania, FL 33004