


FRANCHISE SAILS II — OUT ISLAND YACHTS



Builder: OUT ISLAND YACHTS LOA: 38' 0" (11.58m)

Year Built: 2005 **Beam**: 14' 2" (4.32m)

Model: Sport Fisherman Max Draft: 3' 4" (1.02m)

Price: PRICE ON APPLICATION Cruise Speed: 27 Kts. (31 MPH)

Location: United States **Max Speed**: 33 Kts. (38 MPH)

Our experienced yacht broker, Andrey Shestakov, will help you choose and buy a yacht that best suits your needs Franchise Sails II — OUT ISLAND YACHTS from our catalogue. Presently, at Shestakov Yacht Sales Inc., we have a wide variety of yachts available on our sale's list. We also work in close contact with all the big yacht manufacturers from all over the world.

If you would like to buy a yacht Franchise Sails II — OUT ISLAND YACHTS or would like help answering any questions concerning purchasing, selling or chartering a yacht, please call +1(954)274-4435

TABLE OF CONTENTS

TABLE OF CONTENTS	2
SPECIFICATIONS	4
Overview	4
Basic Information	4
Dimensions	4
Speed, Capacities and Weight	5
Accommodations	5
Hull and Deck Information	5
Engine Information	5
DETAILED INFORMATION	6
Walkthrough	6
Salon	6
Galley	6
Head	6
Electronics	7
Electrical System	7
Deck	7
Mechanical	8
Recent Service	9
Performance	9
Engine Disclaimer	9
Exclusions	10
Disclaimer	10
PHOTOS	11
CONTACTS	17
Contact details	17
Telephones	17
Office hours	17

Address 17

SPECIFICATIONS

Overview

View the Virtual Tour: bit.ly/2KUT2fl (Copy & Paste into Browser)2005 38' Out Island Express was totally gone thru and refitted in 2014-2015 at Jersey Cape boat works. She was repowered in 2015 with a pair of 500hp Cummins engines that will give you a cruise of 27 knots and can reach top speed of 33 knots. She offers a large cockpit with 2 in-deck fish boxes as well as a transom livewell. Forward in the cockpit is a great centerline tackle station. Her helm deck offer plenty of seating for the whole crew not to mention great visibility for her captain. Going down 4 steps into her salon / cabin space there you will find a enclosed head aft to port and her galley just forward. To Starboard is the dinette w/ high-low table which converts to a double bunk. Forward there is a v-bunk with plenty of storage above and below for all of your extra gear. The interior has been trimmed and finished with beautiful light maple wood. Looking for an express that is absolutely ready to start making memories for you and your crew.... this one needs to be on your must see list.

Basic Information

Category: Sport Fisherman Sub Category: Express

Model Year: 2005 Year Built: 2005

Country: United States

Dimensions

LOA: 38' 0" (11.58m) **Beam**: 14' 2" (4.32m)

Max Draft: 3' 4" (1.02m) **Clearance**: 0' 0" (0.00m)

Speed, Capacities and Weight

Cruise Speed: 27 Kts. (31 MPH) Cruise Speed RPM: 2250 Kts.

Max Speed: 33 Kts. (38 MPH) Max Speed RPM: 2600 Kts.

Displacement: 22000 Pounds Water Capacity: 112 Gallons

Holding Tank: 14 Gallons Fuel Capacity: 503 Gallons

Accommodations

Total Cabins: 1

Hull and Deck Information

Hull Material: Fiberglass

Engine Information

Engines: 2 **Manufacturer**: Cummins

Engine Type: Inboard **Fuel Type**: Diesel

DETAILED INFORMATION

Walkthrough

Looking at the 38 Out Island express from the dock you can see what makes this express the one to have. Not only does she offer a well appointed cockpit complete with indeck fish boxes and live well but a raised helm deck for great visibility both fore and aft. Stepping up on the the bridge deck you will find a centerline helm console station and two bench style seats, one to port and one starboard, w/ removable back rest and great storage underneath. The engine room access hatch is located just forward of the helm console as well as the entire bridge deck can be lifted for full access to the engine room space. Going forward down 4 steps into her main cabin space you see the dinette settee and custom maple table to starboard, her galley is to port with the private enclosed head just aft of the galley. Just forward of the galley there you will find the queen berth along with ample storage cabinets and drawers throughout the space. The entire cabin area is trimmed with a light maple wood and light wall coverings. This is one well taken care of express that is hard not to fall in love with.

Salon

- Starboard Side Dinette w/ High Low Teak Table (Converts to Bunk)
- Aft Port Side Enclosed Head w/ Shower Arrangements
- Port Side Galley
- Forward Full Size Berth with Storage Underneath
- Teak and Holly Floor

Galley

- Corian CounterTops
- Recessed Euro Kera 2 Burner Cooktop w/ Corian Counter Cover
- (2) 2 Drawer Vitrifrigo Stainless Refrigerator / Freezer
- Sharp Microwave
- Molded in Galley Sink w/ Hot and Cold Water Available
- Storage Cabinets above and Below CounterTop

Head

• Marine Head w/ Holding Tank

- Solid Surface Counter w/ Molded in Sink Hot and Cold Water at Sink Available
- Storage Under Counter Space
- Shower Accommodation w/ Hot and Cold Water Available

Electronics

Lower Helm Station:

- Garmin 8000 Series GPS/ Plotter/ Depth Sounder w/ Chirp
- Garmin 72 Mile Radar
- Garmin Autopilot
- Compass
- VHF Radio

Tower Helm Station:

- Garmin GPS / Plotter / Depth Sounder
- Garmin Autopilot
- VHF Radio

Electrical System

- Onan 6.5kw Generator
- 50 Amp Shore Power w/ Shore Power Cord
- (2) 4D Battery w/ Battery Switches (Port and Starboard Engines)
- (1) 27M Battery for Generator
- ProMarnier 12.6 I Battery Charger
- 12v & 110v Electrical System
- Galvanic Isolator

Deck

- Tower w/ Full Controls and Canvass Console Cover
- Fiberglass Hard Top on Tower
- Bench Style Seating in Tower
- Fiberglass Hard Top covering Helm Deck
- Full Helm Deck Spray Enclosure
- Marsh Carbon Fiber Out Riggers
- Marsh Carbon Fiber Center Rigger
- 4 Rod Rocket Launcher on Tower Band
- 8 Rod Rocket Launcher on Hard Top

- 8 Flush Mounted Rod Holders in Gunnels
- Transom Livewell
- Raw Water Wash Down
- Fresh Water Wash Down
- Teak Ladder Back Helm Chair w/ Ultra Leather Cushion
- Port & Starboard Bench Style Helm Deck Seating w/ Ultra Leather Cushions
- Port & Starboard Aft Facing Helm Deck Seating w/ Removable Teak Back Rest
- Forward Helm Deck Custom Rod Locker
- In-Deck Fish Boxes w/ Macerator Pumps
- 6 Person Life Raft Mounted on Hard Top
- Forward Cockpit Tackle Station
- Release Teak Battle Saddle w/ 6 Rod Rocket Launcher and Custom Protective Cover
- Transom Door
- Bow Rail
- Anchor Windlass w/ Bow Foot Pedals
- Hydraulic Assist Helm Deck / Engine Room Access Hatch
- Edson Steering Wheel w/ Power Knob
- True Colors Pancake Style Teaser Reels
- Overhead Electronics Box at Helm Station
- Cockpit Tackle Station w/ Fresh Water Sink and 2 Ice / Fish Boxes
- Tackle Station Drawers and Storage Compartments
- Teak Transom Wrap
- Cockpit Mooring Cover / Sunshade
- Cockpit Coaming Pads
- Canvass Covers for Helm Chair and Helm Station
- Corner Transom Hause Pipes
- Fusion MS-AV750 Stereo System w/ Unit in Salon and on Helm Deck
- 6 Stereo Speakers
- Samsung Flat Screen TV in Salon

Mechanical

- Engine Room Blowers
- Oil Changing System (Engs & Gen)
- 2" Shafts
- Engine Alarm System
- Glendening Engine Synchronizer
- Dripless Shaft Logs
- Single Lever Electronic Shifts
- ZF Transmissions (280-1A)

- 6 Gallon Water Heater
- Fresh Water Bemis Electric Head System
- Hydraulic Steering
- Lewmar Anchor Windlass
- Fire Boy Engine Room Fire Suppression System
- (3) Bilge Pumps
- High Water Alarm
- Reverse Cycle Heat / Air Conditioning
- Hydraulic Assist Helm Deck / Engine Room Access Hatch
- Mercury Smart Craft Engine Gauge Package
- Bronze Engine Thru Hulls
- Racor Fuel Filters
- Lenco Trim Tabs
- Battery Parallel Switch
- Cockpit Courtesy Lights
- Forward Facing LED Light Bar on Hard Top
- Engine Room Lighting
- Hard Top and Tower Hard Top Aft Facing Spreader Lights
- Underwater Lights
- Recessed Overhead Lighting

Recent Service

June 2019:

- Full Engine Service including Oil, Filters and Zincs
- Full Generator Service including Oil, Filter and Zincs
- Cutlass Bearings both Shafts
- AC Water Pump
- Starboard Fish Box Macerator Pump
- 1 new 4D Battery for Starboard Engine
- New 27M Battery for Generator

Performance

RPMS Speed Fuel Burn1870 22.82150 26.5 2400 31.52600 33.0 52 GPH

2250 27.5 37 GPH

Engine Disclaimer

Engine hours are as of the date of the original listing and are a representation of what the listing broker is told by the owner and/or actual

reading of the engine hour meters. The broker cannot guarantee the true hours. It is the responsibility of the purchaser and/or his agent to verify engine hours, warranties implied or otherwise and major overhauls as well as all other representations noted on the listing brochure.

Exclusions


Owner's personal belongings.


Disclaimer


The Company offers the details of this vessel or yacht in good faith but cannot guarantee or warrant the accuracy of this information nor warrant the condition of the vessel. A buyer should instruct his representatives, agents, or his surveyors, to investigate such details as the buyer desires validated. This vessel or yacht is offered subject to prior sale, price change, or withdrawal without notice.


PHOTOS














CONTACTS

Andrey Shestakov, leading yacht broker of the sales department of Shestakov Yacht Sales Inc. Shestakov Yacht Sales Inc., the official representative of the Miami/Fort Lauderdale FL headquarters.

Contact details

Email:

Web: shestakovyachtsales.com/en/

andrey@shestakovyachtsales.com

Telephones

USA: **+1(954)274-4435**

Office hours

Monday - Saturday: 9:00 - 21:00 EDT Sunday: closed

Address



Harbour Towne Marina, 850 NE 3rd St, STE 213, Dania, FL 33004