


YES! — JERSEY CAPE YACHTS



Builder: JERSEY CAPE YACHTS

Year Built: 2002

Model: Sport Fisherman

Price: PRICE ON APPLICATION

Location: United States

LOA: 36' 0" (10.97m)

Beam: 14' 7" (4.44m)

Max Draft: 3' 5" (1.04m)

Cruise Speed: 22 Kts. (25 MPH)

Our experienced yacht broker, Andrey Shestakov, will help you choose and buy a yacht that best suits your needs **Yes! — JERSEY CAPE YACHTS** from **our catalogue**. Presently, at **Shestakov Yacht Sales Inc.**, we have a wide variety of yachts available on **our sale's list**. We also work in close contact with all the big **yacht manufacturers** from all over the world.

If you would like to buy a yacht **Yes! — JERSEY CAPE YACHTS** or would like help answering any questions concerning purchasing, selling or chartering a yacht, please call **+1(954)274-4435**

TABLE OF CONTENTS

TABLE OF CONTENTS	2
SPECIFICATIONS	3
Overview	3
Basic Information	3
Dimensions	3
Speed, Capacities and Weight	3
Accommodations	3
Hull and Deck Information	4
Engine Information	4
DETAILED INFORMATION	5
Courtesy of Jersey Cape Yachts	5
Original Brochure	5
Exclusions	5
Disclaimer	5
PHOTOS	7
CONTACTS	12
Contact details	12
Telephones	12
Office hours	12
Address	12

SPECIFICATIONS

Overview

Single owner Jersey Devil 36 Express with less than 250 hours on her Cummins re-manufactured engines. Transmissions, generator and a long list of items were also replaced due to water damage in the engine room in 2012. New Isinglass forward with EZ2CY in the center and Strataglass on either side. Smooth and comfortable with that famous Carolina ride at 2200 rpms, 22-24 knots burning only 13.5gph. Tournament rigged with hard top, molded standing platform and sunshade, outriggers and a center rigger.

Basic Information

Category: Sport Fisherman

Sub Category: Express

Model Year: 2002

Year Built: 2002

Country: United States

Dimensions

LOA: 36' 0" (10.97m)

LOD: 36' 7" (11.15m)

Beam: 14' 7" (4.44m)

Max Draft: 3' 5" (1.04m)

Speed, Capacities and Weight

Cruise Speed: 22 Kts. (25 MPH)

Displacement: 26000 Pounds

Water Capacity: 40 Gallons

Holding Tank: 30 Gallons

Fuel Capacity: 450 Gallons

Accommodations

Total Cabins: 1

Total Heads: 1

Hull and Deck Information

Hull Material: Fiberglass

Hull Configuration: Modified V-Hull

Hull Color: White

Engine Information

Engines: 2

Manufacturer: Cummins

Model: 6CTA8.3M

Engine Type: Inboard

Fuel Type: Diesel

DETAILED INFORMATION

Courtesy of Jersey Cape Yachts

The Devil 36 is the flagship of the Jersey Cape line. A striking bow flair and sharp 60° entry slice through the roughest of conditions. The 14' 7" beam and true Carolina style hull bottom transform this sexy eye catcher into a true work-horse. A fish raiser and proven tournament winner with a 98.6 sq. ft. cockpit and over 200 gallons of fish box space. The spacious center-line raised helm allows an un-obstructed view. Step below deck to find creature comforts that rival sportfish twice her size.

Original Brochure

Built Rugged, Built Smart for Tournament Domination. Jersey Cape 36. She promises to win the admiration of an entire generation of sport fishermen. Small wonder when you consider what she delivers! Powerful twin diesels send her sprinting to the canyons, ahead of most rivals. And when you idle down in the vicinity of big gamefish, the Jersey Cape 36's tournament ready presence will make itself known. With a vast cockpit and a transom broad enough for multiple lines. A cockpit sink and an area for a bait freezer. Gaff and gear storage. Two roomy, lockable bench seats. Large in deck fishboxes to bring your catch fresh to the weigh in station. All of these standard! Captains enjoy superior visibility, thanks to the high riding Carolina keel and strategic centerline helm. And they relish the responsiveness of single lever throttles as they back down on fish. The stable Carolina bottom design and wide beam offer a comfortable, dry ride in virtually all sea conditions. The hull's Carolina flair is one of the most distinctive in sport fishing. Below deck is a treat with accommodations that offer ample space and amenities to make the Jersey Cape 36 ideal for extended on water stays. See for yourself the sportfishing boat that will be the standard by which all others in her class are judged. The boat backed by New Jersey's famed reputation for quality craftsmanship. Jersey Cape 36. Jersey Attitude. Carolina Flair.

Exclusions









Owner's personal belongings.









Disclaimer









The Company offers the details of this vessel or yacht in good faith but cannot guarantee or warrant the accuracy of this information nor warrant the condition of the vessel. A buyer should instruct his representatives, agents, or his surveyors, to investigate such details as the buyer desires validated. This vessel or yacht is offered









subject to prior sale, price change, or withdrawal without notice.







PHOTOS











CONTACTS

Andrey Shestakov, leading yacht broker of the sales department of Shestakov Yacht Sales Inc. Shestakov Yacht Sales Inc., the official representative of the Miami/Fort Lauderdale FL headquarters.

Contact details

Email: **andrey@shestakovyachtsales.com**

Web: shestakovyachtsales.com/en/

Telephones

USA: **+1(954)274-4435**

Office hours

Monday – Saturday: **9:00 - 21:00** EDT

Sunday: **closed**

Address



Harbour Towne Marina, 850 NE 3rd
St, STE 213, Dania, FL 33004