

WEECHEKUM — BLACK WATCH



Builder: BLACK WATCH

Year Built: 1993

Model: Sport Fisherman

Price: PRICE ON APPLICATION

Location: United States

LOA: 33' 0" (10.06m)

Beam: 11' 4" (3.45m)

Max Draft: 2' 7" (0.79m)

Cruise Speed: 25 Kts. (29 MPH)

Max Speed: 32 Kts. (37 MPH)

Our experienced yacht broker, Andrey Shestakov, will help you choose and buy a yacht that best suits your needs **WEECHEKUM — BLACK WATCH** from **our catalogue**. Presently, at **Shestakov Yacht Sales Inc.**, we have a wide variety of yachts available on **our sale's list**. We also work in close contact with all the big **yacht manufacturers** from all over the world.

If you would like to buy a yacht **WEECHEKUM — BLACK WATCH** or would like help answering any questions concerning purchasing, selling or chartering a yacht, please call **+1(954)274-4435**

TABLE OF CONTENTS

TABLE OF CONTENTS	2
SPECIFICATIONS	4
Overview	4
Basic Information	4
Dimensions	4
Speed, Capacities and Weight	5
Accommodations	5
Hull and Deck Information	5
Engine Information	5
DETAILED INFORMATION	6
Overview	6
Exclusions	7
Disclaimer	7
PHOTOS	8
2	8
3	8
4	8
5	8
6	8
7	8
8	8
9	8
10	9
11	9
12	9
13	9
14	9
15	9

16	9
17	9
18	10
19	10
20	10
21	10
22	10
23	10
24	10
25	10
26	11
27	11
28	11
29	11
30	11
31	11
32	11
33	11
34	12
35	12
CONTACTS	13
Contact details	13
Telephones	13
Office hours	13
Address	13

SPECIFICATIONS

Overview

RECENT PRICE REDUCTION May 2019 WEECHEKUM was built by Black Watch at the Little Harbor Marine facility in Portsmouth, Rhode Island. She has been lightly fished, has very good equipment and is capable of traveling to and from the canyons from New England. She is a refined and upgraded BLACK WATCH 33 with a tower. Hinckley Yacht Service in Portsmouth has recently performed major engine service in 2017, where both Cummins 6BT series Diesel engines were removed, the port engine was replaced with a new Cummins engine and the starboard checked and cleaned and reinstalled. The engine room area has been cleaned and repainted for a substantial freshening. The port engine is a brand new long block. In addition, substantial and significant SOUNDOWN brand insulation, layered with lead sheeting, was added to the engine room yielding a superly quiet and nearly vibration free cockpit. She has sleeping below for four and has a head with shower and galley with sink with pressure hot and cold running water, stove and refrigerator. She is ready to go cruising or fishing. With her hard top and windshield, she offers greater protection for your family than many of the similar sized yachts available. She is a venerable fishing machine: strong, stable, fast, and she has a wonderful motion at sea due to her design. She is only for sale due to the owner's lack of usage, please contact our office for details.

Basic Information

Category: Sport Fisherman

Model Year: 1993

Year Built: 1993

Country: United States

Dimensions

LOA: 33' 0" (10.06m)

Beam: 11' 4" (3.45m)

Max Draft: 2' 7" (0.79m)

MFG Length: 33' 0" (10.06m)

Speed, Capacities and Weight

Cruise Speed: 25 Kts. (29 MPH)

Max Speed: 32 Kts. (37 MPH)

Displacement: 12500 Pounds

Water Capacity: 50 Gallons

Fuel Capacity: 300 Gallons

Accommodations

Total Cabins: 1

Hull and Deck Information

Hull Material: Fiberglass

Engine Information

Engines: 2

Manufacturer: Cummins

Model: 6BT5.9

Engine Type: Inboard

Fuel Type: Diesel

DETAILED INFORMATION

Overview

Overall The Blackwatch 33 design was the product of a boutique designer: C. Raymond Hunt and Associates, and built by equally boutique a builder, Ted Hood, at Little Harbor Marine in Portsmouth RI. The interior has many custom features such as rod storage, custom bunks, custom helm boxes and more. The dinette forward sleeps two, and a pair of bunks fold down providing berths for two. The teak and holly sole provides New England charm while practically, offering an offset to the lighter interior. White laminate bulkheads are easily cleaned and maintained. An enclosed head compartment to starboard includes a sink with hot and cold pressure water, marine toilet and a shower. The galley is very functional. In addition, substantial and significant SOUNDOWN brand insulation, layered with lead sheeting, was added to the engine room yielding a superly quiet and nearly vibration free cockpit and interior. What may set apart WEECHEKUM from many other of her sisters is her substantial and recent mechanical updates. A.k.a.: The heavy lifting. The real material aspects of her being. A substantial refit of her mechanicals was performed at The Hinckley Company facility in Portsmouth RI to bring her in line and make her run beautifully. It is for this reason she makes such a compelling purchase. CONTROLS, STEERING Dependable Morse Control boxes for throttle linkage, Trolling Valves to reduce vessel speed, Flo scans to measure fuel economy. Cummins Engine control Panels for each engine with Tachs, voltage, oil pressure gauges ELECTRONICS

- Garmin 741i GPS Chartplotter
- Northstar 6000i GPS
- Robertson Autopilot
- Electronic Compass
- VHF radio telephone

MECHANICAL Twin Cummins 6BT5.9 series mechanical diesel engines, 350hp per engine with fresh water cooling. ZF Transmissions controlled by Morse controls driving direct drive type shaft to propellor. No confusion. The port engine was new, not rebuilt, in 2017

- Halon fire control system
- Hydraulic wheel steering at bridge & tower
- Spare (reconditioned) props
- Prop spurs
- Engine winterizing system
- Temp alarm & emergency stop
- Trolling valves
- Spare parts package
- FloScan fuel monitor system

- ZF transmissions
- Freshwater cooling system
- Lube oil transfer system
- Groco raw water sea strainers
- (3) automatic bilge pumps
- Engine fuel shut-off valves
- Racor fuel filters
- Service records
- Bennett trim tabs

ELECTRICALWEECHEKUM has a 12 V DC house electrical system with Three batteries powering the DC panel. parallel switch to combine batteriesThere is also a shore power system operating at 120 VAC. Automatic battery charger, 40 amp at 120VAC, 60 hz.Dockside electrical cableFISHING GEAR

- Two fish boxes in aft deck
- 20' outriggers
- Custom Aluminum tubular Tower with bimini
- 12 rod holders
- Trolling valves
- Baitwell aerator pump
- Coaming pads
- Fighting chair support
- Tackle Station

Exclusions


Owner's personal belongings.

Disclaimer


The Company offers the details of this vessel or yacht in good faith but cannot guarantee or warrant the accuracy of this information nor warrant the condition of the vessel. A buyer should instruct his representatives, agents, or his surveyors, to investigate such details as the buyer desires validated. This vessel or yacht is offered subject to prior sale, price change, or withdrawal without notice.

PHOTOS


2




3




4




5




6




7




8




9




10




11




12




13




14




15



16



17




18




19




20




21




22




23




24




25




26




27




28




29




30




31




32




33



34



35



CONTACTS

Andrey Shestakov, leading yacht broker of the sales department of Shestakov Yacht Sales Inc. Shestakov Yacht Sales Inc., the official representative of the Miami/Fort Lauderdale FL headquarters.

Contact details

Email: **andrey@shestakovyachtsales.com**

Web: shestakovyachtsales.com/en/

Telephones

USA: **+1(954)274-4435**

Office hours

Monday – Saturday: **9:00 - 21:00** EDT

Sunday: **closed**

Address



Harbour Towne Marina, 850 NE 3rd
St, STE 213, Dania, FL 33004