

## CHESAPEAKE — PURSUIT



**Builder:** PURSUIT

**Year Built:** 2001

**Model:** Sport Fisherman

**Price:** PRICE ON APPLICATION

**Location:** United States

**LOA:** 30' 0" (9.14m)

**Beam:** 12' 0" (3.66m)

**Min Draft:** 3' 0" (0.91m)

**Max Draft:** 3' 3" (0.99m)

**Cruise Speed:** 29 Kts. (33 MPH)

**Max Speed:** 39 Kts. (45 MPH)

Our experienced yacht broker, Andrey Shestakov, will help you choose and buy a yacht that best suits your needs **Chesapeake — PURSUIT** from **our catalogue**. Presently, at **Shestakov Yacht Sales Inc.**, we have a wide variety of yachts available on **our sale's list**. We also work in close contact with all the big **yacht manufacturers** from all over the world.

If you would like to buy a yacht **Chesapeake — PURSUIT** or would like help answering any questions concerning purchasing, selling or chartering a yacht, please call **+1(954)274-4435**

# TABLE OF CONTENTS

TABLE OF CONTENTS	2
SPECIFICATIONS	5
Overview	5
Basic Information	5
Dimensions	5
Speed, Capacities and Weight	5
Accommodations	5
Hull and Deck Information	6
Engine Information	6
DETAILED INFORMATION	7
MAIN DESCRIPTION	7
MANUFACTURER'S DESCRIPTION	7
EQUIPMENT	7
CABIN	8
Galley	9
HEAD	9
HELM	9
Cockpit	9
Electronics	10
PERFORMANCE NUMBERS	10
CO-BROKERAGE	10
DISCLAIMER	10
Exclusions	10
Disclaimer	10
PHOTOS	11
1	11
2	11
3	11

4	11
5	11
6	11
7	11
8	11
9	12
10	12
11	12
12	12
13	12
14	12
15	12
16	12
17	13
18	13
19	13
20	13
21	13
22	13
23	13
24	13
25	14
26	14
27	14
28	14
29	14
30	14
31	14
32	14

CONTACTS	15
Contact details	15
Telephones	15
Office hours	15
Address	15

# SPECIFICATIONS

## Overview

This exceptionally well maintained 2001 Pursuit 3000 Offshore has been well cared for by its owner since purchase. It has all of the amenities needed for a great day fishing offshore or inshore. Center helm design with a tower with controls makes this a fun and easy boat to handle. The interior is in excellent condition and would make for a great weekender or overnight trip. Numerous rod holders, a bait-well and tackle station provide everything needed for a successful fishing trip. An excellent boat at a great price.

## Basic Information

Category: Sport Fisherman	Model Year: 2001
Year Built: 2001	Country: United States

## Dimensions

LOA: 30' 0" (9.14m)	LWL: 29' 0" (8.84m)
Beam: 12' 0" (3.66m)	Min Draft: 3' 0" (0.91m)
Max Draft: 3' 3" (0.99m)	Clearance: 16' 3" (4.95m)

## Speed, Capacities and Weight

Cruise Speed: 29 Kts. (33 MPH)	Max Speed: 39 Kts. (45 MPH)
Water Capacity: 40 Gallons	Holding Tank: 18 Gallons
Fuel Capacity: 250 Gallons	

## Accommodations

Total Cabins: 1	Total Heads: 1
-----------------	----------------

---

## Hull and Deck Information

---

**Hull Material:** Fiberglass

---

## Engine Information

---

**Engines:** 2

**Manufacturer:** Mercury

**Model:** 7.4 MPI L29

**Engine Type:** Inboard

**Fuel Type:** Gas/Petrol

# DETAILED INFORMATION

## MAIN DESCRIPTION

This exceptionally well maintained 2001 Pursuit 3000 Offshore has been well cared for by its owner since purchase. It has all of the amenities needed for a great day fishing offshore or inshore. Center helm design with a tower with controls makes this a fun and easy boat to handle. The interior is in excellent condition and would make for a great weekender or overnight trip. Numerous rod holders, a bait-well and tackle station provide everything needed for a successful fishing trip. An excellent boat at a great price.

## MANUFACTURER'S DESCRIPTION

. The Pursuit 3000 Offshore is tournament-bred following the classic styling of the great Palm Beach designs. The generous 12-foot beam provides a wide-open cockpit to battle big game. The centerline helm comes complete with a tall pedestal seat, and two more to port and starboard. It has ample space for a full suite of electronics for extended offshore voyages, and gives the captain excellent visibility. Two cushioned storage / cooler boxes provide additional seating, while a highly functional bait prep center puts everything within reach, including a transom fish box with overboard drain, cutting board, tackle lockers, circulating livewell, and a sink with spray hose. The inviting cabin, detailed in teak and holly accents and finished in contemporary fabric patterns, has the spaciousness to make family and guests feel right at home. The settee, featuring a high-gloss teak table with a hand-crafted inlaid marlin, is served by a functional galley with, AC/DC refrigerator and plenty of storage. A large double berth forward, roomy settee, and pilot berths make overnight voyages a pleasure. With a hull design specifically created for performance, stability and a soft, dry ride, the 3000 Offshore is a reliable standard in the Pursuit line.

## EQUIPMENT

Hull, Deck and Cockpit: Self-draining cockpit w/scuppers One-piece welded 1-1/4 " S.S. rail Four 10" S.S. mooring cleats Two 8" S.S. spring cleats Bronze seacocks & all underwater thru hull fittings Two chrome bronze hawse hole deck plates Fiberglass navigation chart area S.S. rub rail Three aluminum deck hatches Hullside exhaust Electric hatch lifters Hardtop w/clear connector, side curtains, lighting, grab rail & radio box Three adjustable pedestal seats (deluxe) Fiberglass hullside ventilation Removable bilge grate Molded-in cockpit steps Foredeck cleat for anchor Dockside power w/battery charger Tilt-away, handlaid fiberglass helm Cockpit courtesy lights Forward deck hatch w/screen Forward rode/anchor locker w/overboard drain Companionway hatch w/door & lock Drink holders Molded-in transom door Molded-in fiberglass bow pulpit Raw water

washdownFresh water washdownGold tip throttle knobsBow anchor rollerComfort and Interior:Indirect & spot 12V lightsTeak & holly soleMold & mildew resistant fabric headlinerTeak doorsVertical rod storage cabinet w/acrylic door Two horizontal rod storage areasUnderberth storage in main salonCompanionway steps w/storage Starboard side lounge w/backrest cushions convert to upper berthHanging locker starboardDouble berth forward w/drawer storage Galley w/neutral colored fiberglass countertop, S.S. sink w/pressure water, one burner 110V stove, microwave, AC/DC refrigerator & dish lockerEnclosed head w/vanity storage, manual marine head w/20 gal. holding tank, cabinet w/mirrored doors, mirror, sink w/pressure water & full fiberglass head/shower w/sump pump & curtainClarion® remote AM/FM stereo & CD w/4 speakers Fishing:Four Lee's® rod holdersTransom fishbox w/overboard drainBait & tackle rigging station w/sink, cutting board & an insulated circulating livewellTackle lockers w/drawersTwo fish/storage/cooler boxes under seatsInstrumentation, Equipment and Safety:Hydraulic steering w/16" custom aluminum cast wheelMaster circuit breaker switch 12V & 110V110V dockside powerTriple battery system w/switchesHigh-speed bronze axe head rudders & strutsDual instrumentation w/tachometer, volt meter, hour meter, temperature, oil pressure & fuel gauge250 Gallon aluminum fuel tankRudder indicator Armco® Aquamet® ,19, 1-3/8" prop shaftsTwo Nibral propellersZincs, transom & shaftsSix gallon hot water heater w/exchanger40 gal. fresh water tankEngine room lightsWater cooled PSS shaft logsReverse polarity indicatorMorse® engine controlsU.S.C.G. & international lightingTwin Vernay® mufflersAutomatic halon systemTwo fire extinguishersEngine room insulationTwo bilge blowersTwo automatic bilge pumpsRaw water intake strainersFuel filters/water separatorsSingle horn & compassMolded-in electronics storagePursuit meets or exceeds all U.S.C.G. & N.M.M.A. standards

## CABIN

The cabin is entered from the companionway on starboard and down 3 steps. Once in the cabin, the first thing you notice is the beautiful teak interior. The compact cabin has everything you need on a fishing boat of this size. There is a settee to starboard, which converts to an upper & lower berth. The galley is aft with a small vertical rod locker next to it. On the port side there is head aft and a small seating/storage area forward. A double berth is located in the bow with lots of storage beneath. There is a dinette table mounted on the starboard bulkhead. The table has a rotating base so that it can swing into the area between the port and starboard settees. The cabin will sleep a total of 4.Thwart Ship Double BerthCustom bedding with extra sheets - 2017Mirror On Forward BulkheadDrawer At Foot Of BerthRod Storage Underneath BerthTeak & Holly SoleTeak InteriorStarboard Settee Converts To Upper & Lower Berth (Beige Ultra Leather)Storage Under SetteeSettee TableBuilt-In Seat On Port w/StorageHanging Locker w/Teak Louver Door(1) Large & (2) Small Overhead Hatches w/ Screens(4) Halogen Reading LightsMarine Air Reverse Cycle Air Conditioning System w/Digital DisplayCO2 DetectorSmoke DetectorLighted Rod Locker



## Galley

GALLEY Stainless Steel SinkStainless Steel Hand HoldTeak Storage Shelves12v LightingSamsung MicrowaveAC/DC Refrigerator, with freezer compartment110v OutletStorage CabinetDrawer

## HEAD

HEADFull Fiberglass LinerJabsco Electric HeadShower SeatStainless Steel SinkHandheld ShowerMirrorShower Sump Pump12v Lighting110v Outlet(1) Opening PortShower CurtainStorage RackStorage Under Sink

## HELM

The helm deck area is well arranged and features triple forward facing Pompanette seats with a centerline helm. The companionway is off to starboard and there is a chart flat over on port. There are two aft facing jump seat directly behind the outboard forward facing seats. A molded-in bait prep/livewell unit is on centerline at the aft end of the area. The helm area is entered on either side of the bait prep unit. (3) Pompanette Forward Facing Seats w/Armrests(2) Aft Facing Jump SeatsCustom (4) Sided EnclosureEdson Cast Aluminum WheelVDO Engine GaugesOverhead Electrics BoxBennett Trim TabsEngine Air Pre-HeatTeleflex Hydraulic SteeringTeleflex Stainless Steel Throttles & Shifters(2)JL Audio Marine Speakers w/JL Audio Subwoofer Stainless Steel HandrailChart Flat(10) Cup Holders12v Lighting12v Courtesy Lighting(4) Overhead Rod Holders By Lee(2)Overhead Aluminum HandholdsTilt Away HelmDay Hatch To Engine Room

## Cockpit

COCKPIT The cockpit arrangement is outstanding for a boat of this size. There is a large fishbox across the transom; a transom door with tuna gate to starboard and a bait prep station is on centerline forward. A custom built fiberglass storage / bench seat stores the stern anchor and tow line.Transom Fishbox w/Overboard DrainCockpit BolstersDockside Water Inlet110v OutletSwim StepDeck Hatch To LazaretteFresh & Salt Water Washdown w/Quick Connect Hydracoil Hoses(2) Hawse Hole Deck Plates(2) 10" Stern Cleats(2) Large Transom ScuppersCourtesy Lighting(6) Gunwale Rod Holders(6) Hardtop Rocket Launchers(4) Tower Ladder Rocket LaunchersMagma Filet board and storage holderCirculating Livewell w/LightBait & Tackle Rigging Station w/Sink, Cutting Board, and (5) Tackle TraysCup Holders30amp Shore Power Inlet w/50' Shore Power CordDiamond Pattern Non-Skid

## Electronics

Raymarine L760Standard horizon Eclipse VHF

## PERFORMANCE NUMBERS

RPM	MPH	North	MPH	South	MPH	Avg	GPH	MPH	Range	650	4.40
4.4		4.40		2.3	1.91		4303600		29.20		29.20
29.20		32.9	.89	2004250			34.70		34.70		34.70
47.1	.74	166	These performance numbers are not guaranteed and are a result of one performance test by the manufacturer. Results may vary.								

## CO-BROKERAGE

All of our listings are available for co-brokerage on a 50-50 commission split agreement when the selling broker shows the listing and attends the survey. If the selling broker requires a courtesy showing and we are available to conduct a courtesy showing on our listing, the co-brokerage commission split is 60% listing commission and 40% selling commission. If the selling broker does not attend the survey, the co-brokerage commission split is 70% listing commission and 30% selling commission.

## DISCLAIMER

The Company offers the details of this vessel in good faith but cannot guarantee or warrant the accuracy of this information nor warrant the condition of the vessel. A buyer should instruct his agents, or his surveyors, to investigate such details as the buyer desires validated. This vessel is offered subject to prior sale, price change, or withdrawal without notice.

## Exclusions


Owner's personal belongings.

## Disclaimer


The Company offers the details of this vessel or yacht in good faith but cannot guarantee or warrant the accuracy of this information nor warrant the condition of the vessel. A buyer should instruct his representatives, agents, or his surveyors, to investigate such details as the buyer desires validated. This vessel or yacht is offered subject to prior sale, price change, or withdrawal without notice.

# PHOTOS


1




2




3




4




5




6




7




8




9




10




11




12




13




14




15




16




17




18




19




20




21




22




23




24




25




26




27




28




29




30



31



32



# CONTACTS

---

Andrey Shestakov, leading yacht broker of the sales department of Shestakov Yacht Sales Inc. Shestakov Yacht Sales Inc., the official representative of the Miami/Fort Lauderdale FL headquarters.

## Contact details

---

Email: **andrey@shestakovyachtsales.com**

Web: **[shestakovyachtsales.com/en/](http://shestakovyachtsales.com/en/)**

## Telephones

---

USA: **+1(954)274-4435**

## Office hours

---

Monday – Saturday: **9:00 - 21:00** EDT

Sunday: **closed**

## Address

---



Harbour Towne Marina, 850 NE 3rd  
St, STE 213, Dania, FL 33004