

IRISH WAKE — CHRIS CRAFT



Builder: CHRIS CRAFT

Year Built: 1985

Model: Motor Yacht

Price: PRICE ON APPLICATION

Location: United States

LOA: 50' 0" (15.24m)

Beam: 15' 3" (4.65m)

Min Draft: 4' 4" (1.32m)

Max Draft: 4' 4" (1.32m)

Cruise Speed: 18 Kts. (21 MPH)

Max Speed: 21 Kts. (24 MPH)

Our experienced yacht broker, Andrey Shestakov, will help you choose and buy a yacht that best suits your needs **Irish Wake — CHRIS CRAFT** from **our catalogue**. Presently, at **Shestakov Yacht Sales Inc.**, we have a wide variety of yachts available on **our sale's list**. We also work in close contact with all the big **yacht manufacturers** from all over the world.

If you would like to buy a yacht **Irish Wake — CHRIS CRAFT** or would like help answering any questions concerning purchasing, selling or chartering a yacht, please call **+1(954)274-4435**

TABLE OF CONTENTS

TABLE OF CONTENTS	2
SPECIFICATIONS	5
Overview	5
Basic Information	5
Dimensions	5
Speed, Capacities and Weight	5
Accommodations	6
Hull and Deck Information	6
Engine Information	6
DETAILED INFORMATION	7
MAIN DESCRIPTION	7
WALKTHROUGH	7
EQUIPMENT	7
Galley	7
ENGINES	8
INTERIOR	8
CO-BROKERAGE	8
Description	8
DISCLAIMER	8
Exclusions	9
Disclaimer	9
PHOTOS	10
1 Hi Rez Profile	10
2 Stern	10
3 BowViewStbd	10
4 Stern	10
5 Bow	10
6 Bow Seating	10

7 FlyBridge	10
8 FlyBridge Seating	10
9 Interior Helm	11
10 Interior Helm 2	11
11 AftDeck	11
12 EnclosedAftDeck	11
13 AftDeckSalonHelm	11
14 Salon3	11
15 Salon.NewCarpet	11
16 AftCabin.New	11
17 AftCabinStbd	12
18 Aft Cabin 3	12
18 WasherDryer	12
19 Fwd Berth	12
20 GuestCabin	12
21 Head	12
22 Aft Head	12
23 Port Engine	12
28 Stbd Engine	13
29 genset	13
30 Galley	13
31 Stove	13
32 Microwave	13
33 Galley Sink	13
34 Refrigerator	13
CONTACTS	14
Contact details	14
Telephones	14
Office hours	14

Address

14

SPECIFICATIONS

Overview

The Chris-Craft Constellation has had recent improvements by its current owner including new carpeting and main cabin bedding. The owner is a competent diesel mechanic who has recently gone over the vessels engines and ensured that they are in excellent operating condition. The refresh on this vessel has put her in very good condition and will make an excellent long range cruiser or live aboard.

Basic Information

Category: Motor Yacht

Sub Category: Aft Cabin

Model Year: 1985

Year Built: 1985

Country: United States

Dimensions

LOA: 50' 0" (15.24m)

Beam: 15' 3" (4.65m)

Min Draft: 4' 4" (1.32m)

Max Draft: 4' 4" (1.32m)

Clearance: 17' 0" (5.18m)

Speed, Capacities and Weight

Cruise Speed: 18 Kts. (21 MPH)

Max Speed: 21 Kts. (24 MPH)

Water Capacity: 160 Gallons

Holding Tank: 25 Gallons

Fuel Capacity: 600 Gallons

Accommodations

Total Cabins: 2

Total Berths: 2

Total Heads: 2

Hull and Deck Information

Hull Material: Fiberglass

Engine Information

Engines: 2

Manufacturer: Detroit Diesel

Model: 6V92

Engine Type: Inboard

Fuel Type: Diesel

DETAILED INFORMATION

MAIN DESCRIPTION

The Chris-Craft Constellation has had recent improvements by its current owner including new carpeting and main cabin bedding. The owner is a competent diesel mechanic who has recently gone over the vessels engines and ensured that they are in excellent operating condition. The refresh on this vessel has put her in very good condition and will make an excellent long range cruiser or live aboard.

WALKTHROUGH

Stepping onto the swim platform, an exterior ladder accesses the transom door onto a narrow aft deck. From the exterior aft deck an exterior door on the starboard side of the exterior aft deck leads to the open and spacious enclosed aft deck entertaining area which has ample seating all around and a cabinet with enclosed tv. Moving forward an interior helm is located amidships which provides a wide view in all directions. An interior ladder accesses the flybridge which has seating for entertaining guests and a large helm. A collapsible electronics arch is located over the flybridge. From the interior helm access to the fore deck is located port and starboard via teak doors. A companionway leading down to the living spaces is located to port of the interior helm. A large spacious salon is located amidships below, moving forward the galley down is located to starboard. Forward is a berth area converted to an office, a head, a berth with double single berths and a head located in the forecabin. Moving aft from the salon, a spacious main aft cabin with a large center island bed, cabinetry and storage abound and an en suite master head located to starboard. Interior is well illuminated by many portholes. The engine room is easily accessed by multiple hatches through the carpeted salon floor.

EQUIPMENT

Interior Helm Morse style controls Oil, temp, RPM gauges Hour, trans temp, volt gauges Windlass switch Glendenning sync Icom VHF NorthStar 800 Loran CFuruno Radar Chart Link Data marine navigation Unipas autopilot Ritchie Compass Flybridge Helm Data Marine depth and nav Ritchie Compass Standard Horizon VHF NorthStar Loran CFuel, Oil Pressure, temp, RPM gauges

Galley

Galley down design parquet flooring Galley Maid Stove and range Kenmore dishwasher GE microwave Stainless steel sink Coffee pot Teak cabinetry

ENGINES

Reliable Detroit Diesels Current hours 1700/1100 Well maintained Current owner is a diesel mechanic and recently detailed engines Racors

INTERIOR

Beautiful wood interior in very good condition New carpet 2019 Well maintain and cleaned

CO-BROKERAGE

At Curtis Stokes & Assoc. all of our listings are available for co-brokerage on a 50-50 commission split agreement when the selling broker shows the listing and attends the survey. If the selling broker requires a courtesy showing and we are available to conduct a courtesy showing on our listing, the co-brokerage commission split is 60% listing commission and 40% selling commission. If the selling broker does not attend the survey, the co-brokerage commission split is 70% listing commission and 30% selling commission.

Description

The Chris-Craft Constellation 500 has a huge open layout with room for plenty of guests and entertaining. The enclosed aft deck combined with the interior bridge provides a 360 degree view, an area for interacting with guests while piloting and easy access to the exterior of the boat and living quarters. The flybridge, accessed by an interior ladder, also has ample space for guests and a large helm area. The living quarters below are also expansive. Powered by reliable Detroit diesels, low hours and well maintained, ready for enjoyment for years to come. A refresh of the interior carpeting and seating along with updated electronics package and Irish Wake would make a fantastic liveboard or long range cruiser.

DISCLAIMER

The Company offers the details of this vessel in good faith but cannot guarantee or warrant the accuracy of this information nor warrant the condition of the vessel. A buyer should instruct his agents, or his surveyors, to investigate such details as the buyer desires validated. This vessel is offered subject to prior sale, price change, or withdrawal without notice.

Exclusions


Owner's personal belongings.

Disclaimer

The Company offers the details of this vessel or yacht in good faith but cannot guarantee or warrant the accuracy of this information nor warrant the condition of the vessel. A buyer should instruct his representatives, agents, or his surveyors, to investigate such details as the buyer desires validated. This vessel or yacht is offered subject to prior sale, price change, or withdrawal without notice.

PHOTOS


1 Hi Rez Profile



2 Stern




3 BowViewStbd



4 Stern




5 Bow



6 Bow Seating




7 FlyBridge




8 FlyBridge Seating




9 Interior Helm




10 Interior Helm 2




11 AftDeck




12 EnclosedAftDeck




13 AftDeckSalonHelm




14 Salon3




15 Salon.NewCarpet




16 AftCabin.New




17 AftCabinStbd




18 Aft Cabin 3




18 WasherDryer




19 Fwd Berth




20 GuestCabin




21 Head




22 Aft Head




23 Port Engine




28 Stbd Engine




29 genset




30 Galley




31 Stove




32 Microwave



33 Galley Sink



34 Refrigerator



CONTACTS

Andrey Shestakov, leading yacht broker of the sales department of Shestakov Yacht Sales Inc. Shestakov Yacht Sales Inc., the official representative of the Miami/Fort Lauderdale FL headquarters.

Contact details

Email: **andrey@shestakovyachtsales.com**

Web: shestakovyachtsales.com/en/

Telephones

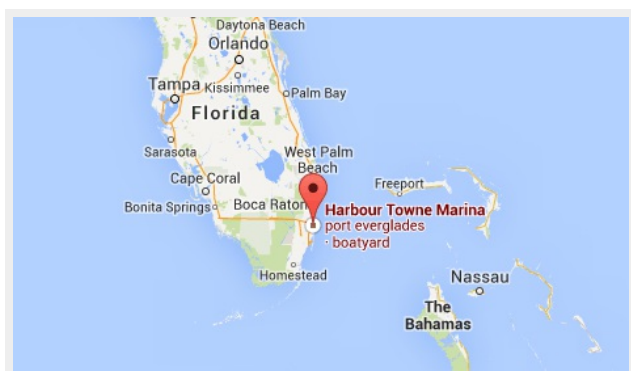
USA: **+1(954)274-4435**

Office hours

Monday – Saturday: **9:00 - 21:00** EDT

Sunday: **closed**

Address



Harbour Towne Marina, 850 NE 3rd
St, STE 213, Dania, FL 33004