


WATER MARK — SELENE



Builder: <u>SELENE</u> **LOA**: 53' 0" (16.15m)

Year Built: 2006 **Beam**: 17' 0" (5.18m)

Model: Trawler

Price: PRICE ON APPLICATION

Location: United States

Our experienced yacht broker, Andrey Shestakov, will help you choose and buy a yacht that best suits your needs Water Mark — SELENE from our catalogue. Presently, at Shestakov Yacht Sales Inc., we have a wide variety of yachts available on our sale's list. We also work in close contact with all the big yacht manufacturers from all over the world.

If you would like to buy a yacht **Water Mark** — **SELENE** or would like help answering any questions concerning purchasing, selling or chartering a yacht, please call **+1(954)274-4435**

Water Mark — SELENE Page 2 of 14

TABLE OF CONTENTS

TABLE OF CONTENTS	2
SPECIFICATIONS	4
Overview	4
Basic Information	4
Dimensions	4
Accommodations	4
Hull and Deck Information	4
Engine Information	5
DETAILED INFORMATION	6
Details and Features	6
Exclusions	8
Disclaimer	8
PHOTOS	9
1	9
2	9
3	9
4	9
5	9
6	9
7	9
8	9
9	10
10	10
11	10
12	10
13	10
14	10
15	10

16	10
17	11
18	11
19	11
20	11
21	11
22	11
23	11
24	11
25	12
26	12
27	12
28	12
29	12
30	12
31	12
32	12
33	13
34	13
35	13
CONTACTS	14
Contact details	14
Telephones	14
Office hours	14
Address	14

Water Mark — SELENE Page 4 of 14

SPECIFICATIONS

Overview

"Water Mark" is a proper Yacht and the type that will turn heads on any waterway and in any marina. From the dark green hull to the reversed pilothouse windows, she is truly stunning and well equipped for your next adventure. She's just been splashed and easy to see (by appointment) at Wickford Shipyard / Rhode Island.

- New Bottom Paint (2020)
- Hull Awl Gripped Green (2018)
- New Bow & Stern Thruster Batteries (2020)
- Freshly Detailed and Standing tall for Showing

Basic Information

Category: Trawler Model Year: 2006

Year Built: 2006 Country: United States

Cockpit: Yes

Dimensions

LOA: 53' 0" (16.15m) **Beam**: 17' 0" (5.18m)

Accommodations

Total Cabins: 2 **Total Heads**: 2

Hull and Deck Information

Hull Material: Fiberglass Hull Color: Green

Water Mark — SELENE Page 5 of 14

Engine Information

Engines: 2 **Manufacturer**: Cummings

Model: M14TA Engine Type: Inboard

Fuel Type: Diesel

Water Mark — SELENE Page 6 of 14

DETAILED INFORMATION

Details and Features

Accommodations

Easily board via the port or starboard boarding gates, or transom door to the large covered aft deck. Molded stairs lead to the flybridge and a Dutch door with a window leads into the saloon. Large L-shaped convertible settee port with expandable hi-lo coffee/dining table, and built inside the table. Starboard is a built-in side table with drawers, two barrel chairs, and a built-in end table. Moving forward there is an eight-drawer chest, engine room access via master stateroom, and china closets above. Moving forward port is the breakfast bar with a flat-screen and U-shaped galley. Galley has a three-burner propane stove and oven, double stainless sink, Tundra refrigerator/freezer, trash compactor, and many drawers and locker. Six large opening windows are in the saloon/galley area, as well as two windows aft. Beautiful teak interior, teak and holly sole, wood blinds with wooden valances, custom accent draperies, and black leather upholstery throughout.

Up three steps to the pilothouse with raised watch berth, L shaped settee with hi-lo teak table, centerline helm, three-panel front windshield, curved port, and starboard front side windows, port and starboard Dutch doors with windows, port and starboard opening windows, and port and starboard large portlights. An opening overhead hatch and two windows aft. Stairs starboard to the flybridge and stairs to lower deck companionway accessing all staterooms. Beautiful teak woodwork, teak and holly sole.

The Master stateroom has a walk-around queen with a built-in headboard, two nightstands, a built-in dresser, two cedar hanging lockers, and built-in vanity. Teak woodwork, teak, and holly sole, flat-screen, two opening portlights. En suite master head with toilet, vanity sink, large storage locker, and opening portlight. Stall shower with seat and opening portlight. Floor level vents offer heat from the Kabola heating system throughout the lower deck level.

The companionway has lockers with a washer and dryer. Moving forward, the port stateroom/study has a built-in bunk, desk and drawers, three large lockers, a cedar-lined locker, bookcases, and overhead storage. Two opening portlights, beautiful teak woodwork.

Across the companionway is the guest head with toilet, vanity sink, opening portlight, stall shower with molded seat and opening portlight. Heated towels rods and high and low vents.

Forward to a guest stateroom with a centerline queen, beautiful built-in lockers port and starboard, four small opening portlights, and a large opening overhead hatch. Teak woodwork, small flatscreen.

Water Mark — SELENE Page 7 of 14

Flybridge is easily accessed from either the pilothouse or the aft deck by stairs. It has a built-in L-shaped settee, captain and mate chairs, galley with built-in grill and sink, and refrigerator/freezer.

Wide covered walkways lead to the foredeck with Portuguese bridge and foredeck settee.

Galley

U shaped galleyDouble stainless sinkTundra T80 110V AC and 12V DC 8 cu ft refrigeratorGE convection/microwaveBroan trash compactorForce10 three-burner propane stove and oven with battery-powered burner ignitorTrident Marine propane remote control and gas leak detectorLockers and drawersBlack granite countertopThePurestOne water filter with faucetTorrid MVS 20 gallon hot water heater with valve and plumbing to allow furnace or main engine to heatCommissary directly inside aft doorGrunert cold plate freezerBosch washer and vented dryer

Upper Helm

Big Bay 17" display connected to the navigation computerSimrad AP26 autopilotICOM IC-M602 VHFSimrad IS15Cummins Smartcraft engine monitor with start/stopACR spotlight with a direction pad controllerRudder angle indicatorRitchie compassGlendinning electronic controlsSidepower bow and stern thruster controlsWindlass controlBose stereo with speakers

Electrical

Northern Lights 12kW generator 300 Amp Balmar 98-12-300 alternator on forward end of the main engineProsine inverter/chargerMagnum Inverter/Charger 2500WNewmar 70 Amp battery chargerXantrex battery charger monitor(5) batteries for house(2) Engine and generator start batteriesProfessional Mariner zinc Saver II, 50Amp galvanic isolator50A/240V AC electrical service12V DC electrical serviceShoreside 50Amp power inlets fore and aftGlendinning Cablemaster

Deck and Hull

Anchor with 400' 3/8" steel chain with the footswitchCable lockdowns for each anchor while underwayRaw water washdown foredeckFreshwater washdown foredeckForward 50A, (2) 30A, and cable/telephone Marinco receptacles with coversSamson postStainless steel railsCustom opening rail on forward starboard sidePortuguese bridgeRendova 12' center console RIB with 50hp Evinrude E-tec with full coverStainless steel AIRTEX 1320 lb hydraulic davit(2) Todd helm chairsHinged radar archBimini top6 person Viking life raftWaeco refrigerator/freezerSinkLazarette, lockable(6) Lexan storm plates for saloon windowsGlendinning Cablemaster with 75' of 50Amp shore power cordSwim platform with retractable cleatsTelescoping swim ladder with a deployable grab barSpiral stair from the cockpit to the boat deckPort, starboard, and transom

Water Mark — SELENE Page 8 of 14

doors to cockpitPort and starboard Dutch doors to the pilothouseForward starboard boarding gate to the pilothouseHot and cold fresh water and raw water wash downs

Engine and Mechanical

Cummins M14TA @ 405 hp with 5400 hoursTwin Disc transmission with PTO for hydraulicsYanmar 4JH4E 54hp Auxiliary Engine with feathering MAXPROPBalmar 300Amp alternator on the main engineSidepower bow and stern thrusters with remoteReverso oil change systemHeat exchanger providing heat from the main engine to be directed into KABOLA systemKabola Furnace2x Cruisair 30,000BTU air conditioning with reverse cycle heatDual Racor fuel filters with vacuum gauges for the main engineRule 3700 gph bilge pumpWesMar stabilizers Fireboy FE241 automatic fire suppression systemStarboard and Port 660 gallon fuel tanks with access portsDual Racor 75/500 Max filters with a vacuum gauge for generatorESI fuel polishing systemZF36 x 26 four-blade main propeller with spurs line cutterHRO 600 gallons/day watermakerTecma freshwater headsGrunert cold plate freezer

Exclusions


Owner's personal belongings.

Disclaimer


The Company offers the details of this vessel or yacht in good faith but cannot guarantee or warrant the accuracy of this information nor warrant the condition of the vessel. A buyer should instruct his representatives, agents, or his surveyors, to investigate such details as the buyer desires validated. This vessel or yacht is offered subject to prior sale, price change, or withdrawal without notice.

Water Mark — SELENE Page 9 of 14


PHOTOS




Water Mark — SELENE Page 10 of 14




Water Mark — SELENE Page 11 of 14



Water Mark — SELENE Page 12 of 14



Water Mark — SELENE Page 13 of 14



Water Mark — SELENE Page 14 of 14

CONTACTS

Andrey Shestakov, leading yacht broker of the sales department of Shestakov Yacht Sales Inc. Shestakov Yacht Sales Inc., the official representative of the Miami/Fort Lauderdale FL headquarters.

Contact details

Email:

Web: shestakovyachtsales.com/en/

andrey@shestakovyachtsales.com

Telephones

USA: +1(954)274-4435

Office hours

Monday - Saturday: **9:00 - 21:00** EDT Sunday: **closed**

Address



Harbour Towne Marina, 850 NE 3rd St, STE 213, Dania, FL 33004