

# **ANNABELLA** — PRESIDENT YACHTS

Builder: <u>PRESIDENT YACHTS</u> Year Built: 1995 Model: Motor Yacht Price: <u>PRICE ON APPLICATION</u> Location: United States

LOA: 58' 0" (17.68m) Beam: 15' 4" (4.67m) Min Draft: 4' 8" (1.42m) Cruise Speed: 10 Kts. (12 MPH) Max Speed: 20 Kts. (23 MPH)

Our experienced yacht broker, Andrey Shestakov, will help you choose and buy a yacht that best suits your needs **Annabella** — **PRESIDENT YACHTS** from **our catalogue**. Presently, at **Shestakov Yacht Sales Inc.**, we have a wide variety of yachts available on **our sale's list**. We also work in close contact with all the big **yacht manufacturers** from all over the world.

If you would like to buy a yacht **Annabella** — **PRESIDENT YACHTS** or would like help answering any questions concerning purchasing, selling or chartering a yacht, please call **+1(954)274-4435** 

# TABLE OF CONTENTS

TABLE OF CONTENTS	2
SPECIFICATIONS	5
Overview	5
Basic Information	5
Dimensions	5
Speed, Capacities and Weight	5
Accommodations	5
Hull and Deck Information	6
Engine Information	6
DETAILED INFORMATION	7
Additional Information	7
Vessel Walkthrough	7
Mechanical	8
Electrical	8
Running Gear	8
Tankage	8
Ground Tackle	8
Exclusions	8
Exclusions	8
Disclaimer	9
PHOTOS	10
Stern	10
Platform	10
Boarding Steps	10
Portside Deck	10
Portside Deck	10
Windows	10
Bow	10

Window Cover	11
Windlass	11
Anchors	11
Exterior	11
Starboard Door	11
Aft Enclosure	11
Aft Deck	11
Aft Deck	12
Wet Bar	12
Aft Deck	12
Flybridge	12
Electronics	12
Helm	12
Electronics	12
Flybridge Aft	12
Flybridge Storage	13
Access	13
Salon	13
Salon Seating	13
Salon Forward	13
Ships Panel	13
Salon Dining	13
Salon Aft	13
Master Stateroom	14
Master	14
Master Head	14
Master Head	14
Galley Forward	14
Galley	14

14
14
15
15
15
15
15
15
15
15
16
17
17
17
17
17

# SPECIFICATIONS

## **Overview**

ANNABELLA is brand new to the market. The build quality is far superior to what one would expect at this price point. The boat's layout is roomy; the aft deck, flybridge, salon and two staterooms with ensuite heads are all proportioned generously. The master suite features sliding glass door access out to the teak swim platform. This boat was purchased from the yacht's original build clients in the fall of 2016. Over the years, usage has been low and ANNABELLA has always been maintained well by her two owners. This boat works perfectly for cruising, resting at anchor, or even living onboard at the dock. Please view our virtual tour for a closer look at ANNABELLA.

# **Basic Information**

Category: Motor Yacht

Model Year: 1996

Year Built: 1995 Country: United States

## Dimensions

**LOA**: 58' 0" (17.68m)

Min Draft: 4' 8" (1.42m)

**Beam**: 15' 4" (4.67m)

## Speed, Capacities and Weight

 Cruise Speed: 10 Kts. (12 MPH)
 Max Speed: 20 Kts. (23 MPH)

Water Capacity: 200 Gallons

Holding Tank: 40 Gallons

Fuel Capacity: 519 Gallons

## Accommodations

Total Cabins: 2

Total Heads: 2

## **Hull and Deck Information**

Hull Material: Fiberglass

# **Engine Information**

Engines: 2

Manufacturer: MAN

Model: 2840LE401

Engine Type: Inboard

# **DETAILED INFORMATION**

# **Additional Information**

Rarely does a brokerage vessel come onto the market that offers so much quality at this price. In fact, if you were to scour the US market, you'd quickly realize there are only a handful of similar age and size vessels for sale at anywhere near this price. None of the boats on that short list compare to the build quality or finish of this President Yacht. President Yachts of Taiwan is a highly regarded and experienced builder. Today President offers many new models in build ranging from 30 - 150' LOA."ANNABELLA" is offered by her second owner. The original build clients enjoyed light use of this vessel over the years in the Bahamas where she was carefully maintained by the owner's fulltime yacht crew. This boat sold for the first time in November 2016 and the current owner has used the boat for family trips around Florida. Today her main engines and generator have low hours and the gelcoat exterior shines. The interior of this boat shows well thanks to her higher end joiner work and teak & holly soles. In terms of space, ANNABELLA is comfortable and would serve well as a floating home. Twin MAN diesels cruise efficiently at hull speed and top speed is 20 knots. Please take a moment to view the virtual tour on ANNABELLA. Cut and paste the tour link into a new web browser. Also, please do scrutinize the photos. I shot the photography personally in January 2020 and I can speak more about the condition of this boat.

# Vessel Walkthrough

ANNABELLA lives on a floating dock, so boarding onto her oversized swim platform is straightforward. One step up from the platform is the lower aft deck. This deck connects to the master stateroom via a smart looking stainless steel sliding glass door. Steps found on the port side will take you up five steps to the covered teak aft deck. This space is large and completely enclosed from the weather. The aft deck features a round table, chairs, and wet bar. Doors on port and starboard separate the aft deck from the side decks. Side decks are wide enough to be safe and useable. All the metal safety and handrails are of good quality. Access to the flybridge is found on the port side of the aft deck. Walk up six steps to the large flybridge. There are two helm seats plus a large lounging area aft of the helm seats. The tender and davit are found on the aft section of the bridge. This entire area is shaded by a hardtop and enclosed with isinglass. The interior of this boat is spacious and in good condition. The wood joiner work is fine and the interior has aged well. The soles are Teak & Holly and the flooring also shows well. The two staterooms are situated at opposite ends of the boat with galley and salon located between the Master and VIP Staterooms. Engine room access is found via door in the galley. This is a crawl in engine room and the space is carpeted.

# Mechanical

• Twin MAN 2840LE401 diesels. 800 HP• ZF Transmission with 2.07:1 Reduction• 1995 Northern Lights 20kw diesel generator• Watermaker• Bow Thruster• Bennett trim tabs• Glendenning Engine Controls and Synchronizer• Stainless Steel exhaust risers with FRP silencer

# **Electrical**

• DC system 12/24 volt• Main battery bank for engines, generator and house• Auxiliary battery bank located forward• Three battery chargers: 10-amp guest, 100-amp charger, and Professional Mariner charger• Main engines are equipped with self-regulating alternators• AC system 125/250 volt• 50-amp shore chord with connections port and starboard

# **Running Gear**

• Inline coaxial transmission with straight shaft• 50 mm stainless steel shafts with stainless shaft coupling• Dripless shaft seals• Forged bronze shaft struts are bolted to hull• Twin bronze 4 bladed propellers

# Tankage

• Fuel: total of 5 aluminum tanks • Tank fills located on port side • Tank fitting is stainless steel • All fuel lines are marked, well routed and in good condition • Each engine has twin RACOR MA 500 filters • Fuel transfer located along the forward bulkhead • Water capacity is 100 gallons • Boat is equipped with a Watermaker • Waste tank capacity is 50 gallons

# **Ground Tackle**

• Dual Fortress FX-85 Anchors with chain and nylon rode• Two Maxwell electric vertical windlass with gypsy and capstan• 8 stainless steel cleats• Single anchor locker with drain

# Exclusions

Owner's personal items

# Exclusions

Owner's personal belongings.

## Disclaimer


The Company offers the details of this vessel or yacht in good faith but cannot guarantee or warrant the accuracy of this information nor warrant the condition of the vessel. A buyer should instruct his representatives, agents, or his surveyors, to investigate such details as the buyer desires validated. This vessel or yacht is offered subject to prior sale, price change, or withdrawal without notice.

# PHOTOS







#### **Portside Deck**




Bow




#### Platform




#### **Portside Deck**



#### Windows







#### Window Cover




#### Anchors




#### Aft Enclosure




#### Windlass




#### Exterior




#### **Starboard Door**




#### Aft Deck









#### Aft Deck




# Wet Bar




### Flybridge




#### Electronics




#### Electronics




#### Helm




### Flybridge Aft




### Flybridge Storage




#### Salon




#### **Salon Forward**




#### Salon Dining




#### Access




#### Salon Seating



#### **Ships Panel**




#### Salon Aft




#### Andrey Shestakov ShestakovYachtSales.com/en

#### **Master Stateroom**


#### **Master Head**




#### **Galley Forward**




### Galley




#### Master




#### **Master Head**



### Galley



### **Galley Dining**




#### **Galley Refrigerator**

#### View from VIP


#### **VIP Head**

#### **Engine Room**


#### **Engine room Access**




#### **VIP Forward**




#### **Engine Room**



#### **Engine Room**



## **Engine Room**



# CONTACTS

Andrey Shestakov, leading yacht broker of the sales department of Shestakov Yacht Sales Inc. Shestakov Yacht Sales Inc., the official representative of the Miami/Fort Lauderdale FL headquarters.

# **Contact details**

Email: andrey@shestakovyachtsales.com

Web: shestakovyachtsales.com/en/

# Telephones

USA: +1(954)274-4435

# **Office hours**

Monday - Saturday: 9:00 - 21:00 EDT

Sunday: closed

# Address



Harbour Towne Marina, 850 NE 3rd St, STE 213, Dania, FL 33004