


DELTA 26 OPEN — DELTA POWERBOATS



Builder: [DELTA POWERBOATS](#)

Year Built: 2017

Model: Tender

Price: [PRICE ON APPLICATION](#)

Location: United States

LOA: 26' 7" (8.10m)

Beam: 8' 6" (2.59m)

Cruise Speed: 35 Kts. (40 MPH)

Max Speed: 52 Kts. (60 MPH)

Our experienced yacht broker, Andrey Shestakov, will help you choose and buy a yacht that best suits your needs **Delta 26 Open — DELTA POWERBOATS** from our catalogue. Presently, at **Shestakov Yacht Sales Inc.**, we have a wide variety of yachts available on our **sale's list**. We also work in close contact with all the big **yacht manufacturers** from all over the world.

If you would like to buy a yacht **Delta 26 Open — DELTA POWERBOATS** or would like help answering any questions concerning purchasing, selling or chartering a yacht, please call **+1(954)274-4435**

TABLE OF CONTENTS

TABLE OF CONTENTS	2
SPECIFICATIONS	3
Overview	3
Basic Information	3
Dimensions	3
Speed, Capacities and Weight	3
Accommodations	4
Hull and Deck Information	4
Engine Information	4
DETAILED INFORMATION	5
Included Options:	5
Deck Notables:	5
Exterior Notables:	5
Engine Room Notables:	5
Mechanical Notables:	5
Electrical and Lighting Notables:	6
Cabin:	6
Galley:	6
Delta Powerboats	6
Exclusions	6
Disclaimer	7
PHOTOS	8
CONTACTS	10
Contact details	10
Telephones	10
Office hours	10
Address	10

SPECIFICATIONS

Overview

Delta 26 Open 2018

The 26 Open by Scandinavian Delta Powerboats is the ultimate supertender. The lightweight and seaworthy hull design makes the 26 Open a fast, comfortable, and supremely capable work of art.

The 26 Open is also stiffer, stronger and lighter, allowing her to use smaller engines and drives, yet remain faster at cruise and top speeds than aluminum, steel or traditional GRP vessels. The design optimization yields impressive fuel economy at all speeds, without compromise

Basic Information

Category: Tender

Model Year: 2018

Year Built: 2017

Country: United States

Dimensions

LOA: 26' 7" (8.10m)

Beam: 8' 6" (2.59m)

Speed, Capacities and Weight

Cruise Speed: 35 Kts. (40 MPH)

Max Speed: 52 Kts. (60 MPH)

Displacement: 4409 Pounds

Water Capacity: 15 Gallons

Fuel Capacity: 58 Gallons

Accommodations

Total Berths: 1

Sleeps: 2

Total Heads: 1

Hull and Deck Information

Hull Material: Composite

Hull Configuration: Deep Vee

Exterior Designer: Ted Mannerfelt

Engine Information

Engines: 1

Manufacturer: Volvo Penta

Model: V8

Fuel Type: Gas

DETAILED INFORMATION

Included Options:

- Gulf blue hull color
- Antifouling (primer x2 and paint x2)
- Bimini top
- Shore power inc. charger
- Water heater
- Bose sound upgrade
- Underwater lights

Deck Notables:

- Teak deck
- Flag pole and mooring cleats, custom made
- Windscreen wiper
- Anchor and anchor roller, stern
- Horn

Exterior Notables:

- Teak table
- Sunpad, foredeck
- Bose stereo with Garmin interface
- Harbor cover, 2 pieces
- Canvas for navigation
- Shower at swim platform
- Fire extinguisher

Engine Room Notables:

- Volvo Penta 380Hp engine
- Volvo Penta interface to Garmin
- Volvo Penta trip computer
- Garmin / Volvo Penta glass cockpit system
- Volvo Penta stainless dual props

Mechanical Notables:

- Interceptors, Zipwake
- Bow thruster
- Fuel tank, stainless steel
- Fresh water tank, plastic
- Holding tank, stainless steel

Electrical and Lighting Notables:

- Czone electrical system with digital switching
- Mastervolt AGM batteries (2), 90 AH / each
- Bilge pumps, 1 automatic and 1 manual
- 12V & USB outlets
- LED navlights

Cabin:

The cabin aboard the Delta 26 Open comes with a luxury mattress, hanging closet, generous amounts of carefully designed storage, hidden charging ports, and the finest hand-selected teak cabinetry. The ensuite head is standard with toilet, designer sink & faucet, mirror, towel racks, and additional storage.

Galley:

When you reach your destination, the Delta 26 Open continues to delight with a thoughtfully designed and highly functional galley hidden under the helm bench.

Owners enjoy a propane stove, sink and faucet, complete set of glassware, dishware, and flatware, teak cutting board, and refrigerator with freezer. Never has a 26-foot day boat been so functional and effortless.

Delta Powerboats

Delta Powerboats are designed and built in Scandinavia, integrating thoughtful, purpose-driven design with unparalleled craftsmanship and the finest materials. The end result is a luxury yacht that is simultaneously avant-garde yet classic.









Exclusions



Owner's personal belongings.

Disclaimer

The Company offers the details of this vessel or yacht in good faith but cannot guarantee or warrant the accuracy of this information nor warrant the condition of the vessel. A buyer should instruct his representatives, agents, or his surveyors, to investigate such details as the buyer desires validated. This vessel or yacht is offered subject to prior sale, price change, or withdrawal without notice.

PHOTOS





CONTACTS

Andrey Shestakov, leading yacht broker of the sales department of Shestakov Yacht Sales Inc. Shestakov Yacht Sales Inc., the official representative of the Miami/Fort Lauderdale FL headquarters.

Contact details

Email: **andrey@shestakovyachtsales.com**

Web: shestakovyachtsales.com/en/

Telephones

USA: **+1(954)274-4435**

Office hours

Monday – Saturday: **9:00 - 21:00** EDT

Sunday: **closed**

Address



Harbour Towne Marina, 850 NE 3rd
St, STE 213, Dania, FL 33004