


2000 SHAMROCK 260 EXPRESS — SHAMROCK



Builder: SHAMROCK

Year Built: 2000

Model: Cruiser

Price: PRICE ON APPLICATION

Location: United States

LOA: 26' 0" (7.92m)

Beam: 8' 8" (2.64m)

Cruise Speed: 21.72440605 Kts. (25 MPH)

Max Speed: 27.807239744 Kts. (32 MPH)

Our experienced yacht broker, Andrey Shestakov, will help you choose and buy a yacht that best suits your needs **2000 Shamrock 260 Express — SHAMROCK** from **our catalogue**. Presently, at **Shestakov Yacht Sales Inc.**, we have a wide variety of yachts available on **our sale's list**. We also work in close contact with all the big **yacht manufacturers** from all over the world.

If you would like to buy a yacht **2000 Shamrock 260 Express — SHAMROCK** or would like help answering any questions concerning purchasing, selling or chartering a yacht, please call **+1(954)274-4435**

TABLE OF CONTENTS

TABLE OF CONTENTS	2
SPECIFICATIONS	4
Overview	4
Basic Information	4
Dimensions	5
Speed, Capacities and Weight	5
Accommodations	5
Hull and Deck Information	5
Engine Information	5
DETAILED INFORMATION	6
Overview	6
Exclusions	7
Disclaimer	7
PHOTOS	8
2	8
3	8
4	8
5	8
6	8
7	8
8	8
9	8
10	9
CONTACTS	10
Contact details	10
Telephones	10
Office hours	10
Address	10

SPECIFICATIONS

Overview

Price reduced, ready to fish or cruise and in nice condition. Includes summer 2019 slip and discount for 2020.

The Shamrock 260 Express has a spacious cabin with a double berth which converts to a dinette with a pedestal table. The galley has the essentials - sink, stove, and refrigerator. The cabin entry has convenient steps with storage compartment beneath. New EFI system, heads and valves.

The 260's enclosed head compartment has an opening port window and marine toilet. The cockpit and raised bridge deck are a perfect combination for casual cruising and serious fishing!

The spacious cockpit is wide open with padded bolsters along 3-sides. Radar arch mounted rocket launchers, (4) gunwale rod holders, and under gunwale rod storage. A big, circulating baitwell and bait prep station with washdown makes rigging quick and convenient.

The 260 Express has Shamrock's patented KeelDrive power system. A fully integrated, full-length keel protects the bottom, prop, and rudder. The result is an inboard-powered boat that can beach or run shallow without a worry. The keel also enhances the boat's overall stability and tracking, and makes it predictable and seaworthy in heavy seas.

Electronics include;

- Furuno Navnet GPS/Chartplotter/Radar
- Garmin 2006C GPS Chartplotter
- Standard/Horizon VHF
- Clarion marine stereo

Basic Information

Category: Cruiser

Sub Category: Express

Model Year: 2000

Year Built: 2000

Country: United States

Dimensions

LOA: 26' 0" (7.92m)**Beam:** 8' 8" (2.64m)**Clearance:** 6' 10" (2.08m)**MFG Length:** 26' 0" (7.92m)

Speed, Capacities and Weight

Cruise Speed: 21.72440605 Kts. (25 MPH)**Max Speed:** 27.807239744 Kts. (32 MPH)**Water Capacity:** 15 Gallons**Fuel Capacity:** 150 Gallons

Accommodations

Total Cabins: 1**Total Heads:** 1

Hull and Deck Information

Hull Material: Fiberglass

Engine Information

Engines: 1**Manufacturer:** Mercruiser**Engine Type:** Inboard**Fuel Type:** Gas

DETAILED INFORMATION

Overview

Description

The Shamrock 260 Express has a spacious cabin with a double berth which converts to a dinette with a pedestal table. The galley has the essentials - sink, stove, and refrigerator. The cabin entry has convenient steps with storage compartment beneath.

The 260's enclosed head compartment has an opening port window and marine toilet. The cockpit and raised bridge deck are a perfect combination for casual cruising and serious fishing!

The spacious cockpit is wide open with padded bolsters along 3-sides. Radar arch mounted rocket launchers, (4) gunwale rod holders, and under gunwale rod storage. A big, circulating baitwell and bait prep station with washdown makes rigging quick and convenient.

The 260 Express has Shamrock's patented KeelDrive power system. A fully integrated, full-length keel protects the bottom, prop, and rudder. The result is an inboard-powered boat that can beach or run shallow without a worry. The keel also enhances the boat's overall stability and tracking, and makes it predictable and seaworthy in heavy seas.

Electronics include;

- Furuno Navnet GPS/Chartplotter/Radar
- Garmin 2006C GPS Chartplotter
- Standard/Horizon VHF
- Clarion marine stereo

Disclaimer The Company offers the details of this vessel in good faith but cannot guarantee or warrant the accuracy of this information nor warrant the condition of the vessel. A buyer should instruct his agents, or his surveyors, to investigate such details

as the buyer desires validated. This vessel is offered subject to prior sale, price change, or withdrawal without notice.

Exclusions


Owner's personal belongings.

Disclaimer


The Company offers the details of this vessel or yacht in good faith but cannot guarantee or warrant the accuracy of this information nor warrant the condition of the vessel. A buyer should instruct his representatives, agents, or his surveyors, to investigate such details as the buyer desires validated. This vessel or yacht is offered subject to prior sale, price change, or withdrawal without notice.

PHOTOS


2




3




4




5




6




7




8



9



10



CONTACTS

Andrey Shestakov, leading yacht broker of the sales department of Shestakov Yacht Sales Inc. Shestakov Yacht Sales Inc., the official representative of the Miami/Fort Lauderdale FL headquarters.

Contact details

Email: **andrey@shestakovyachtsales.com**

Web: shestakovyachtsales.com/en/

Telephones

USA: **+1(954)274-4435**

Office hours

Monday – Saturday: **9:00 - 21:00** EDT

Sunday: **closed**

Address



Harbour Towne Marina, 850 NE 3rd
St, STE 213, Dania, FL 33004