

NO AGENDA — SEA RAY

Builder: <u>SEA RAY</u>

Year Built: 2016

Model: Motor Yacht

Price: PRICE ON APPLICATION

Location: United States

LOA: 33' 4" (10.16m) Beam: 10' 5" (3.17m) Max Draft: 2' 4" (0.71m) Cruise Speed: 25 Kts. (29 MPH) Max Speed: 40 Kts. (46 MPH)

Our experienced yacht broker, Andrey Shestakov, will help you choose and buy a yacht that best suits your needs **No Agenda** — **SEA RAY** from **our catalogue**. Presently, at **Shestakov Yacht Sales Inc.**, we have a wide variety of yachts available on **our sale's list**. We also work in close contact with all the big **yacht manufacturers** from all over the world.

If you would like to buy a yacht **No Agenda** — **SEA RAY** or would like help answering any questions concerning purchasing, selling or chartering a yacht, please call **+1(954)274-4435**

TABLE OF CONTENTS

TABLE OF CONTENTS	2
SPECIFICATIONS	5
Overview	5
Basic Information	5
Dimensions	5
Speed, Capacities and Weight	5
Accommodations	6
Hull and Deck Information	6
Engine Information	6
DETAILED INFORMATION	7
Accommodations	7
Salon	7
Galley	7
Mid-Berth	7
V-Berth	8
Head	8
Helm	8
Cockpit	9
Canvas	9
Control Systems	10
Electrical Systems	10
Hull and Deck	11
Engine Room	11
Fuel System	12
Waste Systems	12
Water Systems	12
Extras and Upgrades	12
Exclusions	12

Exclusions	13
Disclaimer	13
PHOTOS	14
Cockpit	14
Cockpit Seating	14
BBQ and Wet Bar	14
BBQ and Wet Bar	14
Helm Seating	14
Helm	15
Cabin	15
Cabin Seating	15
Convertible Berth	15
V-Berth	15
Galley	15
Galley	15
Range	15
Head	16
Head	16
Control Panel	16
Control Panel	16
Stereo Control	16
Engine Access	16
Engine	16
Engine and Generator	16
Aft Deck	17
Shore Power on Aft Deck	17

Aft Deck with Canvas	17
Port	17
CONTACTS	18
Contact details	18
Telephones	18
Office hours	18
Address	18

SPECIFICATIONS

Overview

Original owner boat in excellent condition and ready to go now. Axis control system with sky hook for easy maneuvering and docking. The cockpit wet bar with refrigeration and barbecue make this an excellent boat for cruising and entertaining. Performance and style, this popular Searay Sundancer has it all. Call today to schedule a tour or virtual walk thru.

Basic Information

Category: Motor Yacht

Year Built: 2016

Model Year: 2016

Country: United States

Dimensions

LOA: 33' 4" (10.16m)

Beam: 10' 5" (3.17m)

Max Draft: 2' 4" (0.71m)

Clearance: 10' 0" (3.05m)

MFG Length: 33' 0" (10.06m)

Speed, Capacities and Weight

Cruise Speed: 25 Kts. (29 MPH)	Cruise Speed Range: 217
Max Speed: 40 Kts. (46 MPH)	Displacement: 13334 Pounds
Water Capacity: 35 Gallons	Holding Tank: 28 Gallons

Fuel Capacity: 200 Gallons

Accommodations

Total Cabins: 1

Total Berths: 2

Sleeps: 4

Total Heads: 2

Hull and Deck Information

Hull Material: Fiberglass

Engine Information

Engines: 2

Manufacturer: Mercury

Model: 6.2 Liter

Fuel Type: Gas

DETAILED INFORMATION

Accommodations

- Carbon Monoxide Monitor
- Flooring, Hardwood
- Lighting, 12V
- Outlets, 120V GFI Protected
- Pillows, Accent
- Stereo, 12V AM/FM, Wireless Bluetooth[™] w/iPod[®] Connector, Amplifier, Speakers
 (6) & Digital
- Cockpit Remote Control
- Wood Interior Package

Salon

- Lighting, 12V
- Seating, Allante Fabric Sofa Converts to Bed
- Storage, Gunwale Cabinets
- Table, Dinette Solid Wood w/Dedicated Storage

Galley

- Countertop, Solid Surface w/Stainless Steel Sink & Faucet
- Handrail, Stainless Steel
- Lighting, 12V
- Microwave, 120V/60 Cycle
- Outlet, 12V Accessory
- Power Vent, 12V
- Refrigerator, Dual-Voltage 120V/12V
- Storage, Drawers w/Cutlery Insert
- Storage, Upper & Lower
- Stove, 120V Recessed Two Burner w/Solid-Surface Cover w/Dedicated Storage
- Trash receptacle

Mid-Berth

- Curtain, Privacy
- Mirrored Bulkhead
- Seating, Conversation Pit Converts to Double Berth w/Slide-Out Base & Dedicated

Filler Cushion

- Storage
- Storage, Drawer
- Storage, Upper & Lower

V-Berth

- Berth, Double w/Visco Elastic Foam Mattress & Storage Below
- Curtain, Privacy (Hideaway)
- Mirrored Rope Locker Bulkhead
- Sheet Set Fitted (Neutral Color)
- Storage Cabinet w/Shelves Starboard
- Storage, Gunwale Storage, Hanging Locker Port

Head

- Flooring Simulated Teak
- Handrail, Stainless Steel
- Head (VacuFlush®)
- Head, Enclosed Full Fiberglass w/Shower & Curtain
- Mirror, Head Door Full Length
- Mirror, Head Wall
- Power Vent, 12V
- Storage, Medicine Cabinet
- Storage, Upper Shelves w/Stainless Steel Rails
- Vanity w/Sink, Solid-Surface Countertop, Faucet w/Pullout Sprayer & Storage Below

Helm

- Alarms, High-Water Bilge & Cabin
- Compass
- Emergency Start System Engines
- Horn
- SmartCraft Digital Throttle & Shift (DTS)
- SmartCraft® Diagnostics:
- Instrumentation, Custom Sea Ray SmartCraft 4-in-1 Multi-gauges (2) w/Glass Lenses, Low-Glare
- Blue Night Lighting & Chrome Bezels (Includes: Fuel Level, Oil Pressure, Voltmeter & Water
- Temperature)

- SmartCraft System Speedometer (Includes: Air & Water Temperature, Combined Fuel Level Range
- & GPS Interface)
- SmartCraft System Tachometers (2) (Includes: Depth, Engine Alarms/Hour Meters, Fuel
- Consumption/Usage & Trim Level)
- Steering, Power-Assisted
- Steering, Tilt Wheel
- Switch Pads, Illuminated Weatherproof Electronic w/ISO Symbols & Dimmer Control
- Tilt & Trim, Power

Cockpit

- Carpet Liner, Snap-In
- Cockpit Color Package: Mocha or Wheat
- Cooler, Carry-On w/Designated Storage
- Door, Cabin Entry (Sliding & Lockable) Fiberglass w/Integral Steps
- Door, Transom Acrylic w/Stainless Steel Frame
- Floor Liner, Fiberglass Self-Bailing
- Hatch, Emergency Pull Handle & Prop Rod
- Hatch, Engine Room Electrically Actuated
- Lighting, Indirect
- Outlet, 120V GFI Protected
- Outlet, 12V Accessory
- Seating, Aft-Facing Bench w/Built-In Table Storage & Fiberglass Storage Base
- Seating, Fwd-Facing w/Molded Fiberglass Storage Base
- Seating, Helm Bench w/Dual Flip-Up Thigh-Rise Bolsters, Adjustable Captain's Seat & Fiberglass
- Storage Base
- Sport Spoiler, Molded Fiberglass (Seamless) w/Overhead Lighting
- Steps, Boarding Molded-In
- Storage, Side Panel Helm
- Table, Cockpit Solid Teak w/Dedicated Storage & Sun Pad Filler Cushions
- Wet Bar w/Stainless Steel Sink, Faucet, Beverage Holders, Stainless Steel Handrail, Solid-Surface
- Countertop & Storage Below

Canvas

- Aft Curtain w/Bungee Straps
- Aft Sunshade Fixed w/Stainless Steel Framing

- Canvas Storage Bag
- Dash Cover
- Front & Side Curtains

Control Systems

- Axis control with Sky Hook
- Auto trim tabs
- Raymarine Hybrid touch electronics charts and Radar +Depth
- VHF radio
- Alarms, High Water: Bilge & Cabin
- Compass, Dash
- Emergency Start System
- Horn
- Instrument Panels, High-Gloss Burl
- SmartCraft Diagnostics
- Instrumentation, Custom Sea Ray SmartCraft 4-in-1 Multigauges (2) w/Low-Glare Blue Night
- Lighting & Chrome Bezels (Includes: Fuel Level, Oil Pressure, Voltmeter, Water Temperature)
- SmartCraft®' System Speedometer (Includes: Air & Water Temperature, Combined Fuel Level
- Range, GPS Interface)
- SmartCraft System Tachometers (2) (Includes: Depth, Engine Alarms/Hour Meters, Fuel
- Consumption/Usage, Trim Level)
- SmartCraft Digital Throttle & Shift (DTS)
- Steering Wheel, Wood-Accent
- Steering, Power Assisted w/Leather Wrapped Isotta Tilt Wheel
- Steering, Tilt Wheel
- Switch Pads
- Tilt & Trim, Power

Electrical Systems

- Kohler generator 145 hours
- 5KW Kohler gen set
- Marine Air and heat
- Battery Charger/Converter, 120V/60 Cycle
- Battery Switches (2)
- Battery Trays w/Mounts
- Breaker Panels, Waterproof Electronic Interface Modules & Dash Dimmer (Helm

& Engine Room)

- Isolator, Galvanic
- Panel, DC Main Breaker
- Panel, Main Distribution AC
- Panel, Main Distribution DC
- Shore Power, 120V/30 Amp w/50' Cord & Adapter
- Wiring, Color Coded w/Chafe Protection

Hull and Deck

- Anchor Chute w/Hawse Pipe Concealed w/Hatch
- Bottom Paint
- Bow & Stern Eyes, Stainless Steel
- Bow Rail, Stainless Steel w/Welded Stanchions
- Cleats, 10" Thru-Bolted, Stainless Steel, w/Sea Ray Logo (8)
- Deck Fill Plates, Stainless Steel
- Drain Plug, Brass-Threaded Garboard
- Gel Coat, Arctic White
- Handrails, Stainless Steel Transom (2)
- Hatch, Deck Vent Translucent w/Locks & Sky Screen Cover
- Hull Windows, Extra Large Acrylic Fixed (2)
- Lights, Navigation Stainless Steel
- Rub Rail, PVC w/Stainless Steel Insert
- Skylights (2)
- Storage, Transom Wall For Fenders & Gear
- Swim Platform, Integral/Extended w/Concealed Stainless Steel Four-Step Swim Ladder
- Thru-Hull Fittings, Stainless Steel
- Vent System, Engine Room Integral
- Windshield Wipers
- Windshield, Tempered/Tinted Curved Glass w/Walk-Thru & Stainless Steel Supports

Engine Room

- Bilge Pump, 12V Automatic
- Bilge Pumps, 12V Automatic High-Water (1 Bilge, 1 Cabin)
- Blowers, 12V Bilge (2)
- Fire Suppression System Automatic w/Manual Pull
- Insulated & Gel-Coated Engine Room
- Lighting, 12V
- Oil Filters Remote

Fuel System

- Evaporative Emissions Fuel System
- Fuel Lines, USCG Type A-1
- Fuel Tanks, Aluminum w/Electric Shutoff Valves & Mechanical Sending Units

Waste Systems

- Head System (VacuFlush®)
- Holding Tank Level Indicator MDP
- Holding Tank w/Dockside Pump-Out (28 Gallon)
- Sump Box w/Pump Automatic

Water Systems

- Freshwater Washdown Spigot
- Pressure Water System w/12V Pump
- Shower, Cockpit Hot & Cold
- Water Heater, 120V (6 Gallon) w/Exchanger
- Water Inlet, Dockside
- Water Manifold System
- Water Tank (35 Gallon)

Extras and Upgrades

- Custom mattress
- Maintained to all service levels intervals
- Original owner
- Bow chairs included
- Barbecue in cockpit
- Keurig coffee maker
- Dyson Hand Vac
- Life jackets, lines, fenders, boat hook
- Refrigerator in cockpit
- Factory black hull

Exclusions

All personal property is excluded unless specifically identified and included in the sale agreement and listing specifications. Personal property refers to all items not

permanently attached to the vessel including but not limited to artwork, furnishings, and recreational or entertainment items. Advertisements, marketing materials, and/or other photography may depict the vessel with personal property, however, such personal property is excluded unless otherwise specifically included as provided herein.

Exclusions

Owner's personal belongings.


Disclaimer

The Company offers the details of this vessel or yacht in good faith but cannot guarantee or warrant the accuracy of this information nor warrant the condition of the vessel. A buyer should instruct his representatives, agents, or his surveyors, to investigate such details as the buyer desires validated. This vessel or yacht is offered subject to prior sale, price change, or withdrawal without notice.


PHOTOS

Cockpit


BBQ and Wet Bar




Helm Seating




Helm




Cockpit Seating




BBQ and Wet Bar




Helm




Helm






Convertible Berth




V-Berth




Galley




Galley



Range





Control Panel



Stereo Control




Engine




Head




Control Panel



Engine Access




Engine and Generator



Aft Deck




Shore Power on Aft Deck



Aft Deck with Canvas





CONTACTS

Andrey Shestakov, leading yacht broker of the sales department of Shestakov Yacht Sales Inc. Shestakov Yacht Sales Inc., the official representative of the Miami/Fort Lauderdale FL headquarters.

Contact details

Email: andrey@shestakovyachtsales.com

Web: shestakovyachtsales.com/en/

Telephones

USA: +1(954)274-4435

Office hours

Monday - Saturday: 9:00 - 21:00 EDT

Sunday: closed

Address



Harbour Towne Marina, 850 NE 3rd St, STE 213, Dania, FL 33004