

PARKER BLUE *NAME RESERVED* — HAMPTON YACHTS



Builder: Hampton Yachts

Year Built: 2017

Model: Motor Yacht

Price: PRICE ON APPLICATION

Location: United States

LOA: 65' 0" (19.81m) Beam: 18' 0" (5.49m) Max Draft: 5' 2" (1.57m) Cruise Speed: 10 Kts. (12 MPH) Max Speed: 16 Kts. (18 MPH)

Our experienced yacht broker, Andrey Shestakov, will help you choose and buy a yacht that best suits your needs **PARKER BLUE *Name Reserved*** — Hampton Yachts from our catalogue. Presently, at Shestakov Yacht Sales Inc., we have a wide variety of yachts available on our sale's list. We also work in close contact with all the big yacht manufacturers from all over the world.

If you would like to buy a yacht PARKER BLUE *Name Reserved* — Hampton Yachts or would like help answering any questions concerning purchasing, selling or chartering a yacht, please call +1(954)274-4435

TABLE OF CONTENTS

TABLE OF CONTENTS	2
SPECIFICATIONS	5
Overview	5
Basic Information	5
Dimensions	5
Speed, Capacities and Weight	5
Accommodations	5
Hull and Deck Information	6
Engine Information	6
DETAILED INFORMATION	7
Overview	7
Walkthrough	7
Hull, Superstructure, and Deck	11
Flybridge	11
Aft Deck, Swim Step, and Transom	12
Foredeck and Side Decks	13
Salon	13
Galley	14
Pilothouse	14
Foyer	15
Master Stateroom	15
Master Head	16
VIP Stateroom	16
Port Guest Stateroom	17
Guest Head	18
Crew Quarters	18
Engine Room	19
Electrical Equipment	20

Upgrades	20
Upgrades During Build	21
Tender	22
Exclusions	22
Exclusions	23
Disclaimer	23
PHOTOS	24
Main Salon	24
Galley	24
Pilothouse/Helm	24
Master Stateroom	24
Master Head	24
VIP Stateroom	24
Guest Stateroom	25
Guest Head	25
Companionway	25
Flybridge	25
Flybridge Helm	25
Tender	25
Foredeck	26
Foredeck	26
Side Deck	26
Aft Deck	26
Aft Deck	26
Engine Room	26
Engine Room	27
Crew Quarters	27
Crew Quarters	27
Crew Head	27

	Aerial	27
	Stern	27
	Starboard Profile	28
	Starboard Bow Profile	28
	Layout	28
	Layout	28
С	ONTACTS	29
	Contact details	29
	Telephones	29
	Office hours	29
	Address	29

Page 5 of 29

SPECIFICATIONS

Overview

Motoryacht PARKER BLUE is a 65ft / 19.81m luxury yacht for sale, built and launched by yacht builder Hampton Yachts. Delivered to a knowledgeable yacht owner in 2017, this luxury yacht sleeps up to 8 guests in 4 staterooms and has accommodations for 2 crew in 1 cabin.

Basic Information

Category: Motor Yacht

Year Built: 2017

Fly Bridge: Yes

Dimensions

LOA: 65' 0" (19.81m)

Beam: 18' 0" (5.49m)

Model Year: 2017

Country: United States

Max Draft: 5' 2" (1.57m)

Speed, Capacities and Weight

Cruise Speed: 10 Kts. (12 MPH)

Max Speed: 16 Kts. (18 MPH)

Holding Tank: 120 Gallons

Cruise Speed Range: 1100 Water Capacity: 400 Gallons Fuel Capacity: 1750 Gallons

Accommodations Total Cabins: 4 Sleeps: 8 Total Heads: 4 Crew Cabin: 1

Crew Sleeps: 2

Hull and Deck Information

Hull Material: Fiberglass

Hull Configuration: Semi-Displacement

Hull Designer: Howard Apollonio

Engine Information

Engines: 2

Model: 13.5L 6135SFM85

Engine Type: Inboard

Manufacturer: John Deere

Fuel Type: Diesel

DETAILED INFORMATION

Overview

Highlight features for Parker Blue incorporate a comprehensive catalog encompassing design, function, layout, performance, reliability, and safety. Parker Blue's floorplan is welcoming and comfortable, boasting volumes of space and natural light typically seen in larger yachts.

The main deck is open from the aft deck through the salon and galley forward to the pilothouse helm area with generous headroom. Design elements combine tasteful and durable custom carpets, fabrics, furnishings, and décor throughout, with richly finished high gloss cherry and holly flooring.

Well-appointed accommodations include a full-beam, king bed master stateroom with ensuite head and shower, VIP cabin forward, port guest cabin with side-by-side twin beds that convert to a double, an adjacent shared head and shower, guest/crew cabin aft with over/under bunks and desk, head with separate shower (the 4th head with vanity is located on the aft deck), an abundance of hanging lockers, drawers and storage compartments in all accommodations areas with the laundry forward.

The engine room has an impressive height of 6' 8" between the engines with ample room forward and outboard for accessibility to critical systems. The reliable and efficient John Deere 13.5L PowerTech[™] 750 hp @ 2200 RPM marine diesel main engines with underwater exhaust and only 823 hours. A Wesmar central hydraulic system powers the Wesmar 10.5 square stabilizer fins, Muir 3500 dual gypsy anchoring system and the Wesmar 25 hp each hydraulic bow and stern thrusters.

Exterior spaces on the main deck extend forward from the aft deck along deep, wide, and covered side decks to the Portuguese bridge and foredeck seating. At the bow area resides (2) 50 Kg polished stainless steel anchors and 300' of chain each, adjacent deck controls, separate chain lockers with storage bins are easy to access, washdowns and deck drains are positioned to aid in cleanup.

Walkthrough

Stepping aboard PARKER BLUE, the solid feel in the balance and construction draws you in.

Aboard the full width molded fiberglass non-skid swim platform a swim step is mounted in water, aft corner recessed stainless steel pop-up cleats for the tender and water toys, large, recessed stainless steel mooring tie-down cleats, port and starboard 75' shore power cords that will lay within recessed shore power cable safety channels molded into the swim platform with flush, hinged covers help to keep the swim step clear of a possible trip hazard.

Built into the substantial transom is an aircraft-style watertight transom door with a locking stainless steel 'T' handle for convenient access to the crew, lazarette, storage and engine room spaces when docked. Handy storage lockers are located port and starboard at the steps to the aft deck. Located in these storage areas is a dockside freshwater inlet, fresh and raw water washdown hose connections as well as freshwater hot & cold transom shower.

Situated on the aft deck between the stainless-steel framed LED-lit glass Endurance branded transom gates is the molded-in settee fitted with custom upholstered cushions, pillows, and seat backs. Adjacent and forward the settee is a gloss-finished cherry wood full-length oval dining table with ebony, holly & rosewood compass rose inlay. The table is mounted atop two removable polished stainless-steel posts affording you the option to stow the tabletop and posts for open deck entertaining. Positioned above the settee is a pair of Fusion stereo outdoor speakers and directed aft the (2) LED docking lights and a center-mounted Garmin camera streaming video for security to an onboard display. Confident docking is achieved with cleverly concealed engine and thruster control stations located port and starboard at the aft deck. For convenience and functionality, the owners elected to construct Parker Blue with an aft deck day head which includes a Techma toilet, Corian vanity, and floor with drain, mirror, and privacy door.

Crossing over the threshold of a stainless-steel framed sliding glass door with a retractable screen, you enter the salon from the aft deck feeling the breadth and expanse through the interior main deck open floor plan to the pilothouse helm. Large frameless windows port, starboard and forward allowing voluminous amounts of natural light to fill the spaces have built-in window boxes which house custom shades for privacy. Overhead is the custom headliner, stylish Makore cherry wood ceiling feature, LED task lighting combined with dimmable fixtures, soft indirect LED lighting at the perimeter above the windows and Bose speakers. Satin-finished custom raised panel Makore cherry cabinetry highlights the port aft corner of the salon stairway entry to the crew area, end tables, salon manual lift hi-lo table, wine cooler, bar cabinet, storage cabinet for the WiFi router, UPS and cell phone booster and entertainment cabinet to port. The flooring is carpeted with special sound attenuating underlayment and pad. Climate control comfort is provided by chilled water air conditioning with reverse cycle heat as well as diesel furnace outlets.

Up two steps to the galley, is a gloss cherry and holly floor with a custom edge bound carpet that matches the salon carpet leads to the pilothouse and the galley floor is granite that will be heated when operating the diesel furnace zone here. Overhead is the custom headliner, LED task lighting combined with indirect LED lighting above. Satin-finished custom raised panel cabinetry throughout the galley provides an abundance of storage above and below granite counters with acrylic organizers for dishware. A forward offset galley counter for serving is accompanied by (3) custom Makore cherry bar stools with upholstered cushions. All cabinetry door and drawer hardware are matching chrome.

Forward of the galley is the pilothouse with sturdy aircraft-style port and starboard doors port and starboard to the exterior side decks and inside stair access to the flybridge via stainless steel framed glass hatch. The helm has (2) adjustable Pompanette Platinum Series helm chairs with custom fabric and stainless steel pedestals for comfort while cruising, custom cherry wood steering wheel, at the console, is a comprehensive suite of Garmin electronics. Satin-finished custom raised panel cabinetry with storage, port side built-in custom fabric upholstered settee with cherry dinette table on an adjustable slide with protective glass top and storage drawers built into the table pedestal. The windshield has built-in window boxes which house custom electric shades for privacy. The lighting over the console is switchable between off, bright for tasks or red for night navigation.

A curved stairway with carpeted steps takes you to the foyer landing which is well-lit with LED overhead and courtesy lights in the stair risers. At the base of the stairs is cherry wood and holly floor with a custom marble compass rose inlay floor accent. Satin-finished custom raised panel Makore cherry cabinetry and doors, high ceiling with a hand-painted reverse dome feature, Italian LED light fixtures with matching chrome latching cabinetry and door hardware, art shelf next to the storage closet and directly across is a generous art niche with a custom framed mirror bestows a sense of spaciousness. Located centrally are the separate GE 220VAC washer and dryer.

The full-beam master stateroom is a statement of luxury possessing a king-sized walk-around bed with custom mattress, bedding and pillows, storage drawers and large separate storage compartments below. Large volumes of natural light and fresh air are brought in through custom dual port and starboard horizontal stainless steel portlights with one each side a latching, screened opening, with custom shades for privacy at each portlight. Entertainment features include a wall-mounted Samsung 32" TV with satellite receiver.

The VIP stateroom greets your guest with a queen-sized island pedestal bed custom mattress, bedding and pillows, storage drawers and large separate storage compartments below. Large

volumes of natural light and fresh air are brought in through the port and starboard stainless steel latching, screened portlights, with custom shades for privacy and over the bed opening deck hatch with screen and blackout panel. Entertainment features include a wall-mounted Samsung 26" TV with satellite reception.

The port stateroom has a versatile and functional arrangement for guests with side-by-side twin beds (the inboard bed slides to port to make a full-size bed) with custom mattresses, bedding and pillows, storage drawers and a separate foyer entrance to the well-appointed guest head. Opening screened portlight for fresh air and natural light, with custom shade for privacy. Entertainment features include a wall-mounted Samsung 20" TV with satellite reception.

The crew cabin and lounge area are accessed aft in the port salon at a curved stairway with cherry wood treads, at the base of the stairs is Makore cherry wood and holly floor. Another entrance is through the swim step transom aircraft-style hatch and the companionway flooring to the engine room door is rubberized EcoFloor with diamond pattern. The cabin includes an overunder bunk arrangement for guests with desk and stool, custom mattresses, bedding and pillows. Located in the companionway aft of the cabin are the head and vanity to starboard and an enclosed FRP shower stall. Entertainment features include a wall-mounted Samsung 20" TV with satellite reception.

Entrance to the stand-up Engine Room is through the dual handle latching door with an upper view window. Located within are the twin John Deere 750 hp marine diesel engines each with hydraulic PTO and underwater exhaust.

Crossing the Portuguese Bridge area in front of the pilothouse is a cache of storage compartments large enough for fenders is situated below the windshield behind (3) large opening hatches. Directly across towards the foredeck, additional storage compartments for lines, life jackets and deck gear are beneath the foredeck bench seats with custom cushions and canvas covers on each side of the centerline dual opening walk-through hatch with stainless steel safety latch.

The Foredeck is FRP non-skid with perimeter stainless steel oval handrail, welded mid-rail, bow rail with ensign staff, and gunwale mounted stanchions. A deck hatch for the VIP stateroom is located centerline between the Portuguese bridge entry and the Muir hydraulic anchor system. At the bow are (2) polished stainless-steel anchors with 300' chain each.

For dining, entertaining and relaxing the hub of the flybridge is laid out with a large triangular hi-Lo table with rounded corners and edges, FRP molded L-shape lounge with custom cushions, pillows, and storage below. The outdoor galley includes a 30" DCS propane grill with adjacent propane storage cabinet, Corian countertop with stainless steel grab rail, under-counter stainless steel sink with hot and cold freshwater faucet, storage below, U-Line refrigerator with an integral ice maker. For convenience and ease in cleaning chores, a 110VAC outlet, pressurized freshwater washdown and central vacuum outlet are located at the entertainment center.

Hull, Superstructure, and Deck

- Hand-laid solid fiberglass hull with Cymax (Kevlar)
- Vinylester resin for first 5 layers of hull lay-up
- 2 x Layers of Kevlar from chine to chine and 3 layers of Kevlar in the forward collision zone
- Hand-laid fiberglass deck, deckhouse & flybridge cored with high strength Divinycell foam
- Hull/deck joint through-bolted every 6", sealed with 3M 5200 sealant, and glassed over with 3 layers of fiberglass
- Longitudinal and transverse stringer system
- Molded FRP rub rails capped with solid stainless-steel trim rails
- Molded non-skid FRP decks
- Interior structural components all properly bonded to the hull
- Stainless steel 316L Oval handrails
- Stainless steel oval Bow Rail 316L fitted with welded mid rail

Flybridge

- 3 x Stainless Steel hatches for hardtop (center one is larger)
- 110 VAC outlet installed at the helm station and entertainment center
- Central vacuum outlet
- Dual chart lockers with drains
- DCS 30" Propane BBQ
- Storage cabinet for propane tank
- Engine & instrumentation displays include compass
- Davit Brower with power rotation and extension 1600lb capacity
- Glendinning electronic controls and electronic engine displays
- Kahlenberg dual trumpet electric horn switch
- Garmin 7616 (2) touch screen MFD displays
- Garmin autopilot
- Garmin VHF radio
- Garmin GPS
- Flybridge FRP hardtop with non-glare texture and LED lights
- Flybridge to pilothouse access hatch with Stainless Steel 2" oval safety handrail
- Flybridge entertainment center. Corian countertop with Stainless Steel grab rail, under-

counter sink & faucet

- U-line refrigerator w/icemaker
- Helm station with (3) Pompanette helm chairs
- Helm steering wheel Cherry and stainless steel
- 32" Fold down TV
- LED lighting flybridge hardtop & deck courtesy lights
- Luxury L-settee with designer cushions and hi-lo FRP table
- Non-skid decking
- Searchlight remote control
- Trim tab controls
- Fusion MS-AV750 DVD/CD/AM/FM system with 4 speakers
- Wesmar digital stabilizer system remote control
- Wesmar hydraulic 25 hp bow and stern thruster controls
- Stairway "molded fiberglass" from cockpit to flybridge with teak steps treads
- Tempered glass venturi screen with FRP frame
- Windlass remote control with chain counter

Aft Deck, Swim Step, and Transom

- Aft deck settee with custom cushions and pillows
- Custom teak table with ebony, holly & rosewood compass rose inlay
- Samsung 32" LED TV in overhead secure compartment
- Teak Deck
- Stainless steel framed sliding door to salon
- Fiberglass molded steps to flybridge with teak treads
- Stainless steel oval railing for stairs to flybridge
- Sliding hatch to flybridge at top of steps
- Day head with vanity
- Overhead LED lighting
- Blue LED courtesy lighting
- Remote camera monitoring system streaming to Garmin multi-function displays
- Port & starboard docking stations with Glendinning controls and Wesmar hydraulic 25 hp bow and stern thruster controls
- Boarding gates; FRP port and starboard with Stainless Steel 2" railing
- Port and starboard transom storage compartments
- Molded fiberglass full-width boarding step
- Staple-style safety rails 2 1/2"
- Aft corner pop-up cleats
- Large, recessed tie-down cleats
- Recessed shore power cable safety channels built into the swim platform
- Freshwater inlet
- Fresh & raw water washdown systems
- Hot/cold transom shower

- Dual Glendinning Cablemaster systems
- Aircraft style transom door
- Molded stairway with teak treads to access aft deck
- Stainless framed glass latching boarding gates with LED lit Endurance logo

Foredeck and Side Decks

- Anchor windlass: Muir 3500 hydraulic dual anchor with 3 station controls
- Anchors: (2) Polished Stainless Steel with 300' chain each
- Deckhouse fuel fill & tank vents
- Recessed decks with LED courtesy lights
- 316L Oval stainless steel handrails
- Shore power inlets: starboard side (2) 240/120V/50A, (1) 125V/30A
- Storage lockers
- TV/Phone inlet: starboard side of pilothouse

Salon

- Satin-finished raised panel Makore Cherry cabinetry
- Frameless boxed windows with custom shades
- Samsung 46" LED HDTV and Bose home theater system
- Wine cooler built-in cherry cabinet with barware cabinet above
- Cabinet with satellite receiver, WiFi router, UPS back up
- Cabinet for entertainment system port side TV lift, Blu-Ray player
- USB charge ports at entertainment system cabinet
- 110V AC outlets
- Central vacuum outlet
- Air conditioning with reverse cycle heat controls and outlets
- Diesel heat controls and outlets
- Carpet with underlay throughout salon
- Curtain box for salon door
- Salon door retractable screen
- · Custom cherry end tables with drawers
- Custom upholstered chair aft with storage below
- LED overhead and indirect lighting
- Portside (2) upholstered armchairs
- Salon high/low cherry table (manual lift)
- Salon overhead decorative Cherry wood ceiling treatment
- Stainless steel sliding entry door
- Starboard side custom upholstered L Sofa with storage under

Galley

- Satin-finished raised panel Makore Cherry cabinetry
- Large under counter stainless steel sink with single lever pull out faucet
- Granite countertop and forward-facing serving bar, (3) custom bar stools with seat cushions secured in a storage rack to avoid shifting underway
- Heated granite flooring from diesel heat system
- Abundant, well-organized cabinet & drawer storage
- Drawer organizers for cutlery and utensils
- Coffee maker
- Dishware with plates, bowls, stemware, beverage cups and glasses
- Italian chrome latching drawer hardware
- LED task lighting
- GFCI 110VAC receptacles
- Sub Zero refrigerator with two (2) freezer drawers and icemaker
- GE Profile dishwasher
- GE Induction four (4) burner cooktop with vent
- GE Profile Oven
- GE Profile Convection microwave oven
- GE Profile trash compacter
- Insinkerator Garbage disposal

Pilothouse

- Satin finished raised panel Makore Cherry cabinetry
- Custom cherry wood ship's wheel
- Pompanette Pilot chair centerline with custom fabric and stainless steel pedestal
- Second matching Pompanette helm chair adjacent to starboard
- Glendinning electronic controls with electronic engine displays
- Wesmar hydraulic 25 hp bow and stern thruster controls
- Garmin 7616 (3) touch screen displays with camera feeds from engine room and aft deck
- Garmin Autopilot with wireless remote
- Garmin GPS
- Garmin GMI 10 Marine Instrument
- Garmin 200 VHF Radio
- Exalto self-parking windshield wipers (3) with washers
- Pilothouse windshield defroster
- 110VAC and USB charge outlet at the helm station
- Air-conditioning w/ reverse cycle heat
- Diesel heat outlets
- Aircraft style port and starboard pilothouse doors
- Built-in dinette/cruising custom upholstered settee
- Custom cherry table with top on adjustable slide and protective glass top,

- Storage drawers built into table base
- Cherry & holly pilothouse floor w/ custom bound carpet liner
- Anchor chain counter
- · Curtain box for the port and starboard aircraft-style pilothouse doors
- Windshield curtain box with electric privacy shades
- Kahlenberg dual trumpet electric horn switch
- Fire suppression system remote override control
- Frameless windows in pilothouse
- Central vacuum outlet
- Interior stairway with stainless steel hatch/door leading to the flybridge
- Wesmar digital stabilizer system remote control with display
- Searchlight remote control
- Ships system indicator panel
- Fusion MS-AV750 DVD/CD/AM/FM with speakers for the pilothouse and aft deck
- Trim tab remote control
- WEMA brand fuel and water tank gauges
- Windlass remote control
- LED overhead, indirect lights and red LED light at helm for night piloting

Foyer

- Curved stairway with LED courtesy lights and carpeted steps
- GE 220VAC Washer and Dryer
- Storage cabinet
- Custom Italian LED light fixtures and matching cabinet pulls
- Custom Makore Cherry paneling with satin finish
- Art Niche
- Custom marble floor at landing with Compass Rose inlay
- Cherry and holly floor in companionway
- Sea Recovery 900 GPD water maker in forward bilge
- 20-Gallon water heater in painted forward bilge
- 150-Gallon waste holding tank in forward bilge
- 150-Gallon grey water tank in forward bilge
- Custom stainless steel ladder to access forward bilge
- Custom hand-painted reverse dome in foyer ceiling

Master Stateroom

- Full Beam owner's stateroom with king-sized walk-around bed
- Custom mattress and bedding
- Satin-finished raised panel Makore Cherry cabinetry
- Walk-in cedar lined closet and dressing area behind owner's berth

- · Luxurious walk-in head, vanity, and shower behind owner's berth
- (3) Additional cedar-lined clothes lockers
- Custom upholstered seat with mirrored vanity and built-in storage on port side
- Dual port and starboard custom portlights; one opening each side with screens
- Samsung 32" LED TV
- Fusion DVD/CD/AM/FM stereo sound system with four Polk speakers
- USB charge ports
- Storage drawers below bed
- Custom mirrored headboard
- Custom designed headliner with indirect LED lighting
- LED overhead dimmable lighting
- Custom Italian LED light fixtures, matching cabinet pulls and door locksets
- Custom fabric wall panels and headliner
- Air conditioning with reverse cycle heat
- Diesel heat outlets and separate control
- Wall Sconces
- Reading lights
- Custom shades
- Starboard side bureau with storage
- · Carpet with underlayment
- 110V AC outlets
- Central vacuum outlet

Master Head

- Satin-finished raised panel Makore Cherry cabinetry
- Granite countertop and floor
- Heated floor from diesel heat
- Air conditioning with reverse cycle heat
- Tecma quiet flush toilet
- LED task lighting
- Large FRP shower stall accented with Granite
- Grohe shower faucet
- Shower exhaust fan
- Vanity with storage, under-counter sink and Grohe faucet
- Custom overhead mirror ceiling treatment with accent lighting
- Stainless steel portlight with screen
- Custom shade
- 110VAC GFCI Vimar outlets

VIP Stateroom

- Island berth queen size bed with storage drawers and storage under
- Satin-finished raised panel Makore Cherry cabinetry
- Air conditioning with reverse cycle heat
- Diesel heat outlet and separate control
- Makore Cherry and holly floor
- Custom fabric wall panels and headliner
- Headboard reading lights
- Custom mirrored headboard
- LED courtesy lights
- LED overhead dimmable lighting
- Custom Italian LED light fixtures, matching cabinet pulls and door locksets
- Skylight with screen and blackout panel
- Samsung 32" LED TV
- Fusion DVD/CD/AM/FM stereo system with Polk speakers
- Private access to the forward head
- Cedar lined hanging locker
- Drawer storage
- Custom mattress and bedding
- Opening Stainless Steel portlights with screen
- Custom shades
- Wrap-around storage cabinets
- 110VAC outlets
- USB charge ports
- Wesmar hydraulic bow thruster service access

Port Guest Stateroom

- Side by side twin beds with nightstand (one slides to port to make a full-size bed)
- Satin-finished raised panel Makore Cherry cabinetry
- Makore Cherry and holly floor
- Custom fabric wall panels and headliner
- Custom mattresses and bedding
- Storage drawers
- Opening Stainless Steel portlight with screen
- LED overhead lighting
- Custom Italian LED light fixtures, matching cabinet pulls and door locksets
- Air conditioning with reverse cycle heat
- Diesel heat outlet with separate control
- Samsung 24" LED TV
- Fusion DVD/CD/AM/FM stereo system
- Cedar lined hanging locker
- 110VAC outlets
- USB charge ports

Guest Head

- Satin-finished raised panel Makore Cherry cabinetry
- Granite countertop and floor
- Heated floor from diesel heat
- Tecma quiet flush toilet
- Custom Italian LED light fixtures, matching cabinet pulls and door locksets
- LED task lighting
- Large FRP shower stall, bench seat and accented with Granite
- Grohe shower faucet
- Shower exhaust fan
- · Vanity with storage, under-counter sink and Grohe faucet
- Custom overhead mirror ceiling treatment with accent lighting
- Stainless steel portlight with screen
- Custom shade
- 110VAC GFCI Vimar outlets

Crew Quarters

- Access via inside stairs in salon port aft corner
- Swim step access via aircraft-style transom door
- Over-under bunks with desk and stool
- Satin-finished raised panel Makore Cherry cabinetry
- Makore Cherry and holly floor in cabin
- FRP decking with EcoFloor diamond pattern rubber flooring in passageway
- Custom fabric wall panels and headliner
- Custom mattresses and bedding
- Storage drawers
- Opening Stainless Steel portlight with screen
- LED overhead lighting
- Custom Italian LED light fixtures, matching cabinet pulls and door locksets
- Air conditioning with reverse cycle heat
- Diesel heat outlet with separate control
- Samsung 20" LED TV
- Fusion DVD/CD/AM/FM stereo system with Polk speakers
- Cedar lined hanging locker
- 110VAC outlets
- USB charge ports
- Central vacuum outlet
- Head and vanity with sink; stall shower
- Makore Cherry and holly flooring at landing from salon steps
- Corian solid surface counter with sink, storage, and refrigerator below
- · EcoFloor diamond pattern counter protective cover

- Over the sink storage cabinet with task light and 110VAC outlets
- Abundance of bulk storage
- Lazarette area with AC and Inverter panel
- C-Charles transformer
- (2) Glendinning 250/125V/50A cable master systems with 75' power cord
- Wesmar hydraulic 25 hp stern thruster service access

Engine Room

- Stand up headroom in engine room
- Dual latch door with window
- (2) John Deere 13.5L PowerTech™ 750 hp @ 2200 RPM Marine Diesel Main Engines
- Engine hours: Port 1,050; Starboard 1,050 (May 2021)
- Dual Racor fuel/water separators for engines
- Glendinning electronic engine controls 4 stations
- ZF transmissions
- 1750 gallons fuel capacity athwartships FRP fuel tanks (2-875 gallons each)
- 400 gallons water capacity
- Wesmar hydraulic system
- Wesmar hydraulic stabilizers
- Olympia hydronic diesel heat system
- Bilge pumps (4) automatic, (1) manual pump
- Bronze Seacock's and sea strainers on engine raw water intakes
- Color-coded copper water lines
- Hydraulic lines
- Parker fuel lines
- Fuel tank sight tubes backlit with LED lighting
- Reverso engine oil changing system upgraded for gears and generators
- Engine automatic shutdown system Seafire system
- Engine room 24VDC LED lights overhead
- Engine room 24VDC LED lights under engines
- Engine room bulkhead insulated with extra sound insulation
- Engine room emergency bilge pumping system Stainless Steel manifold system utilizes engine raw water pumps
- Engine room fans 24 volt (4)
- Engine room fire suppression system
- Engine room sound reduction insulation (sound down)
- Fiberglass exhaust mufflers
- FRP non-skid floors with EcoFloor diamond pattern rubber treads
- Freshwater outlet
- Fuel vent filters
- High water bilge alarm
- Pressured freshwater system with 110VAC Head Hunter pump with 24VDC back-up pump

- Racor fuel filters for the generators
- Stainless Steel engine mounts
- Stainless Steel rudders and rudder posts
- Stainless Steel safety grab rails
- Sea Torque Shaft System
- Underwater exhaust system with bypass to transom
- Painted bilge

Electrical Equipment

- Northern Lights 20KW/240/120V/60Hz generator with sound shield
- Northern Lights 16KW/240/120V/60Hz generator with sound shield
- Generator Hours: 1,025 on both (May 2021)
- · Air/water separator mufflers for the generators
- · Complete AC/DC breaker/distribution panel with lighting
- 50amp C-Charles 24VDC battery charger Engine start bank
- 20amp C-Charles 12VDC battery charger Generators
- (8) 300amp AGM batteries w/box for house bank
- (4) AGM batteries (2) per engine for start bank
- AGM batteries w/box for generators
- Bilge pumps 2000GPH automatic type
- 4kw Magnum Inverter/120A Charger with remote panel
- 110VAC outlets throughout Vimar
- 240/120V/50A Glendinning cablemaster storage systems
- Aft high bilge water level alarm with warning panels in pilothouse and fly bridge
- Battery selection switches for the House-Engine-Generator-Inverter battery banks with emergency switch
- Bonded electrical system
- Garmin camera monitoring system (2) cameras in engine room and (1) on the aft deck
- Color-coded AC & DC wiring system
- Dimmer switches for pilothouse, flybridge, aft deck, salon, owner's, and VIP staterooms
- Fuel & water level indicators Wema brand
- GFCI outlets Vimar
- Holding tank level monitor
- LED overhead and task lighting throughout
- LED navigation lights
- Starboard pilothouse shore power inlets (2) 240/120V/50A and (1) 125V/30A
- Shore power protection system galvanic isolator
- Aft bilge high water alarm
- Shore power selection switch

Upgrades

2019

- Parker Blue was stored indoors within a climate-controlled environment (1/4 of her life)
- Bottom paint, Zincs and Prop speed on the props & running gear (Sept 2020)
- All Batteries replaced and upgraded Nov 2019
- Props were removed and tuned summer of 2019 while in storage
- Hull and decks ceramic coated (May 2021)
- Seatorque enclosed shafts received manufacturer-recommended 3-year maintenance Oct 2019
- ZF Transmission oil and filters changed Dec 2019 (822 hours)
- Wesmar Hydraulic stabilizer system firmware updated with latest factory updates Dec 2019
- Brower Davit hoist line replaced Nov 2019

Upgrades During Build

- Raised Panel satin-finished carpentry
- Sea Recovery 900 GPD water maker
- Extra set of swim step railing storage receptacles
- 150-Gallon grey water tank
- USB charge ports throughout
- Flybridge railing size increased to 2" oval with welded mid-rail
- Anchor chain counter at both helms
- Wesmar hydraulic package, 25 hp bow & stern thruster, Muir windlass
- Wesmar 10.5 sq. ft. Fins
- Granite stone in forward heads
- Chilled water air conditioning
- Back up air conditioning compressor
- Back up seawater pump for air conditioning
- 16K BTU engine room air conditioning
- 42K BTU (3) zone flybridge air conditioning
- Back up 24VDC freshwater pump
- Pompanette helm chairs on flybridge
- Second generator 16 kW Northern Lights
- 4th Glendinning control station
- Olympia hydronic diesel heat system
- Back up panel for electronic engine controls
- Underwater lights
- Sliding bed for port guest stateroom
- Wood floor in guest and VIP staterooms
- Sub Zero 700 TCI refrigerator with ice maker
- Electric Hunter Douglas blinds at pilothouse windshield
- Brower 1600 LB davit
- Bose Life 35 surround sound system in salon

- Body massage shower tower in master shower
- Oval stainless steel handrails
- Teak at aft deck, side decks to pilothouse, steps to swim step and flybridge
- IMTRA LED lighting
- 30" DCS Propane BBQ and propane locker
- Aft deck cabinet with Corian countertop
- Finished crew quarters
- Seatorque shaft system
- QuickKutters line cutters
- · Kelp cutters in front of Wesmar stabilizer fins
- Insinkerator garbage disposal
- KVH HD7 satellite system
- WiFi system with router and UPS, cell phone booster
- Blu-Ray player
- Marquipt sea stairs
- Salon door screen
- 2014 AB Nautilus DLX 14' tender with 2017 Yamaha 70 hp outboard
- Tender accessories- Garmin 527XS GPS, VHF radio, Fusion stereo & speakers
- Deck chocks, lifting bridle, tie-down straps
- Galley cabinet & bar cabinet organizers for dishware, barware, cutlery, utensils and glassware
- (7) station wireless intercom system
- Aft deck day head
- \$72,000 custom décor
- Canvas package black mesh cover at windshield, tender cover, flybridge front and sides clear acrylic panels, flybridge custom side mesh panel, flybridge lounge cover, BBQ cover, helm chair covers, aft deck settee cover, aft deck table cover, fore deck settee covers

Tender

- 2014 AB Nautilus DLX 14' Tender & 2017 Yamaha 70HP Outboard Engine
- Garmin VHF radio antenna
- Garmin 527XS GPS
- Fusion Stereo with 2 speakers

Exclusions

A complete list will be provided upon acceptance of contract.

*PARKER BLUE - NAME IS RESERVED.

Exclusions

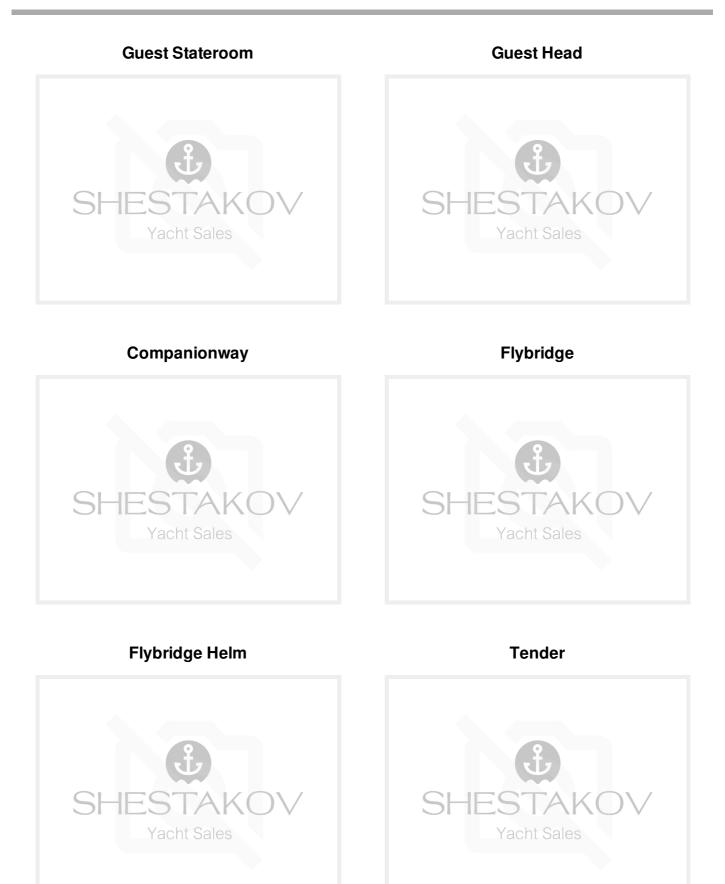
Owner's personal belongings.

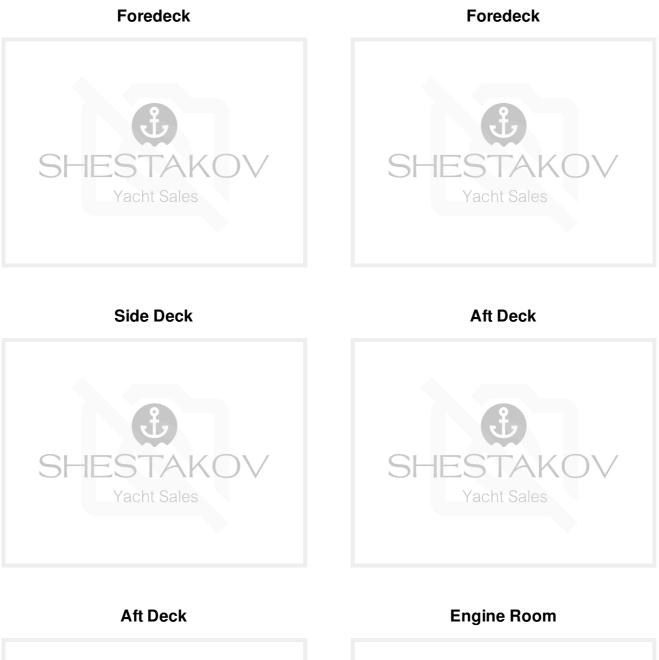
Disclaimer

The Company offers the details of this vessel or yacht in good faith but cannot guarantee or warrant the accuracy of this information nor warrant the condition of the vessel. A buyer should instruct his representatives, agents, or his surveyors, to investigate such details as the buyer desires validated. This vessel or yacht is offered subject to prior sale, price change, or withdrawal without notice.

PHOTOS
















SHESTAKOV Yacht Sales



Page 29 of 29

CONTACTS

Andrey Shestakov, leading yacht broker of the sales department of Shestakov Yacht Sales Inc. Shestakov Yacht Sales Inc., the official representative of the Miami/Fort Lauderdale FL headquarters.

Contact details

Email: andrey@shestakovyachtsales.com

Web: shestakovyachtsales.com/en/

Telephones

USA: +1(954)274-4435

Office hours

Monday - Saturday: 9:00 - 21:00 EDT

Sunday: closed

Address

Daytona Beach Orlando Tampa Kissimmee Palm Bay Florida Sarasota West Palm Beach Freeport Bonita Springs Boca Rator Harbour Towne Marina port everglades boatyard Homestead Nassau The Bahamas

Harbour Towne Marina, 850 NE 3rd St, STE 213, Dania, FL 33004